# MHDS Mental Health Facility
# Daily Bed Census

| | **SNAMHS - 190 Staffed Beds** *Southern Nevada Adult Mental Health Services* | | | **NNAMHS - 50 Staffed Beds** *Northern Nevada Adult Mental Health Services* | | | **LCC - 66 Budgeted Beds** *Lake's Crossing Center* | | | **Community Hospitals** *Las Vegas Valley* | **Community Hospitals** *Northern Nevada* | |
|---|---|---|---|---|---|---|---|---|---|---|---|---|
| | Occupied beds (IP/POU) | # Admits | # Discharges | Occupied beds (IP/POU) | # Admits | # Discharges | IP/Wait | # Admits | # Discharges | # of patients waiting on Legal 2000 holds | # of patients waiting IP | / ER |
| 11/1/2012 | 153 (143/10) | 23 | 31 | 14 (9/5) | 6 | 6 | 56/0 | 6 | 3 | 42 | 0 | 0 |
| 11/2/2012 | 144 (135/9) | 35 | 44 | 16 (13/3) | 7 | 5 | 54/0 | 0 | 2 | 43 | 0 | 0 |
| 11/3/2012 | 161 (140/21) | 32 | 15 | 13 (13/0) | 1 | 4 | 54/0 | 0 | 0 | 40 | 0 | 0 |
| 11/4/2012 | 165 (144/21) | 32 | 19 | 13 (13/0) | 2 | 2 | 54/0 | 0 | 0 | 43 | 0 | 0 |
| 11/5/2012 | 166 (147/19) | 31 | 30 | 11 (10/1) | 4 | 6 | 55/0 | 1 | 0 | 43 | 0 | 0 |
| 11/6/2012 | 166 (145/21) | 39 | 39 | 12 (9/3) | 4 | 3 | 56/0 | 1 | 0 | 47 | 0 | 0 |
| 11/7/2012 | 159 (139/20) | 31 | 38 | 11 (8/3) | 3 | 4 | 56/0 | 0 | 0 | 39 | 0 | 0 |
| 11/8/2012 | 155 (136/19) | 33 | 37 | 12 (8/4) | 5 | 4 | 56/0 | 0 | 0 | 32 | 0 | 0 |
| 11/9/2012 | 138 (126/12) | 34 | 51 | 14 (7/7) | 5 | 3 | 55/0 | 0 | 1 | 36 | 0 | 0 |
| 11/10/2012 | 149 (134/15) | 31 | 20 | 13 (9/4) | 4 | 5 | 55/0 | 0 | 0 | 41 | 0 | 0 |
| 11/11/2012 | 168 (145/23) | 35 | 16 | 12 (11/1) | 6 | 7 | 55/0 | 0 | 0 | 32 | 0 | 0 |
| 11/12/2012 | 172 (152/20) | 26 | 22 | 13 (11/2) | 3 | 2 | 55/0 | 0 | 0 | 36 | 0 | 0 |
| 11/13/2012 | 176 (151/25) | 24 | 20 | 18 (10/8) | 7 | 2 | 56/0 | 1 | 0 | 46 | 0 | 0 |
| 11/14/2012 | 172 (150/22) | 28 | 32 | 13 (11/2) | 5 | 10 | 55/0 | 0 | 1 | 41 | 0 | 0 |
| 11/15/2012 | 172 (151/21) | 30 | 30 | 14 (12/2) | 5 | 3 | 58/0 | 6 | 3 | 43 | 0 | 0 |
| 11/16/2012 | 162 (145/17) | 35 | 45 | 11 (10/1) | 3 | 7 | 58/0 | 0 | 0 | 44 | 0 | 0 |
| 11/17/2012 | 168 (150/18) | 27 | 21 | 14 (10/4) | 5 | 2 | 58/0 | 0 | 0 | 56 | 0 | 0 |
| 11/18/2012 | 173 (152/21) | 24 | 19 | 14 (11/3) | 4 | 4 | 58/0 | 0 | 0 | 59 | 0 | 0 |
| 11/19/2012 | 174 (149/25) | 30 | 29 | 13 (12/1) | 5 | 6 | 59/0 | 2 | 1 | 49 | 0 | 0 |
| 11/20/2012 | 163 (143/20) | 25 | 36 | 16 (13/3) | 8 | 5 | 60/0 | 1 | 0 | 52 | 0 | 0 |
| 11/21/2012 | 145 (128/17) | 37 | 55 | 14 (10/4) | 3 | 5 | 62/0 | 2 | 0 | 46 | 0 | 0 |
| 11/22/2012 | 155 (134/21) | 33 | 23 | 16 (10/6) | 5 | 3 | 62/0 | 0 | 0 | 46 | 0 | 0 |
| 11/23/2012 | 167 (143/24) | 30 | 18 | 17 (11/6) | 4 | 2 | 62/0 | 0 | 0 | 42 | 0 | 0 |
| 11/24/2012 | 171 (148/23) | 24 | 20 | 16 (13/3) | 4 | 5 | 62/0 | 0 | 0 | 45 | 0 | 0 |
| 11/25/2012 | 176 (151/25) | 21 | 16 | 22 (13/9) | 7 | 1 | 62/0 | 0 | 0 | 45 | 0 | 0 |
| 11/26/2012 | 173 (148/25) | 24 | 27 | 18 (14/4) | 6 | 10 | 61/0 | 0 | 1 | 52 | 0 | 0 |
| 11/27/2012 | 173 (148/25) | 32 | 32 | 16 (10/6) | 8 | 10 | 59/0 | 0 | 2 | 56 | 0 | 0 |
| 11/28/2012 | 165 (143/22) | 26 | 34 | 13 (11/2) | 2 | 5 | 59/0 | 0 | 0 | 46 | 0 | 0 |
| 11/29/2012 | 168 (146/22) | 36 | 33 | 14 (12/2) | 3 | 2 | 59/0 | 0 | 0 | 39 | 0 | 0 |
| 11/30/2012 | 154 (144/10) | 28 | 42 | 17 (13/4) | 3 | 1 | 59/0 | 0 | 0 | 41 | 0 | 0 |
| | | | | | | | | | | 0 | 0 | 0 |

# *Northern Nevada*

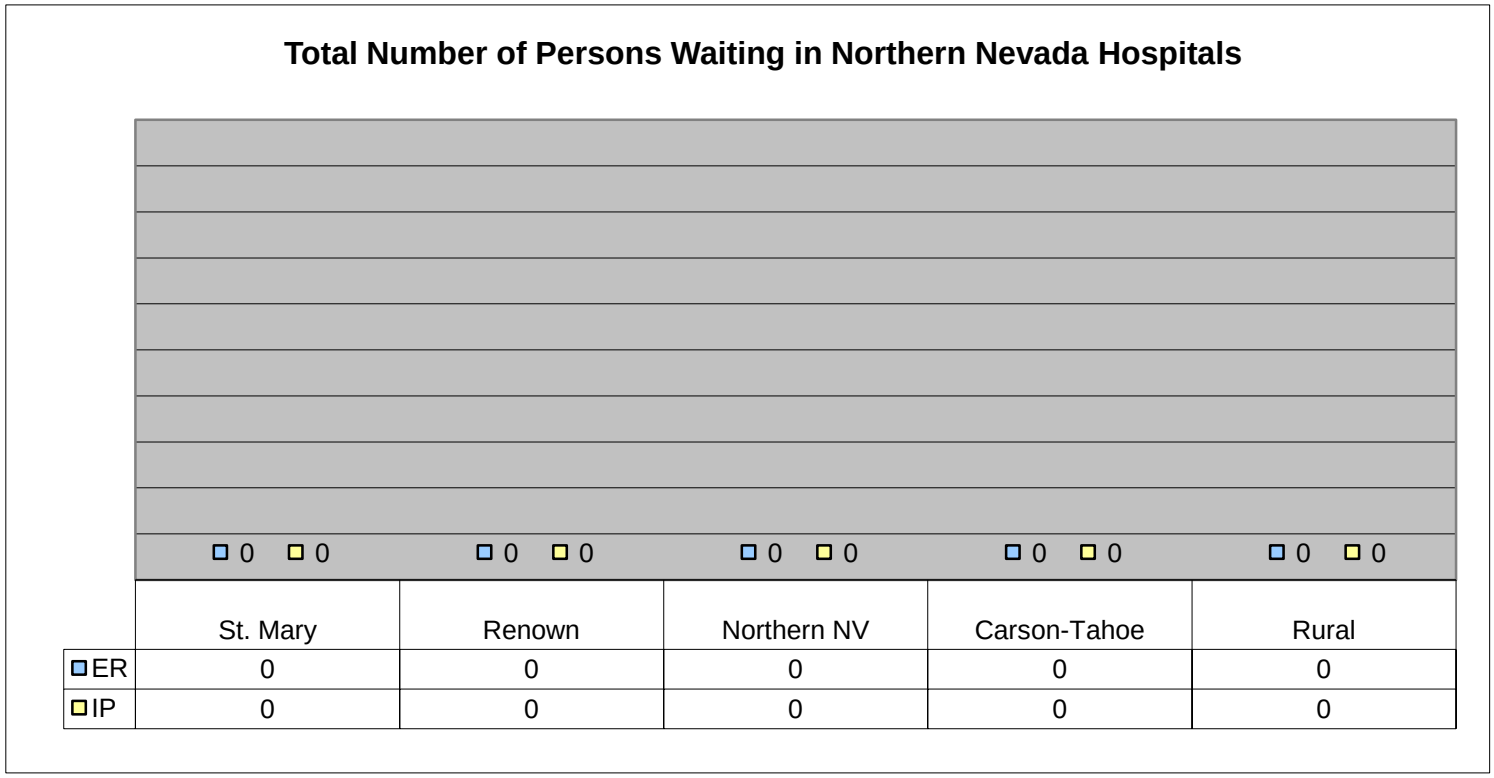


| | ER | | | | | IP | | | | |
|---|---|---|---|---|---|---|---|---|---|---|
| **Date** | **St. Mary** | **Renown** | **Northern NV** | **Carson-Tahoe** | **Rural** | **St. Mary** | **Renown** | **Northern NV** | **Carson-Tahoe** | **Rural** |
| | | | | | | | | | | |
| | | | | | | | | | | |
| | | | | | | | | | | |
| | | | | | | | | | | |
| | | | | | | | | | | |
| | | | | | | | | | | |
| | | | | | | | | | | |
| | | | | | | | | | | |
| | | | | | | | | | | |
| | | | | | | | | | | |
| | | | | | | | | | | |
| | | | | | | | | | | |
| | | | | | | | | | | |
| | | | | | | | | | | |
| *Totals* | 0 | 0 | 0 | 0 | 0 | 0 | 0 | 0 | 0 | 0 |

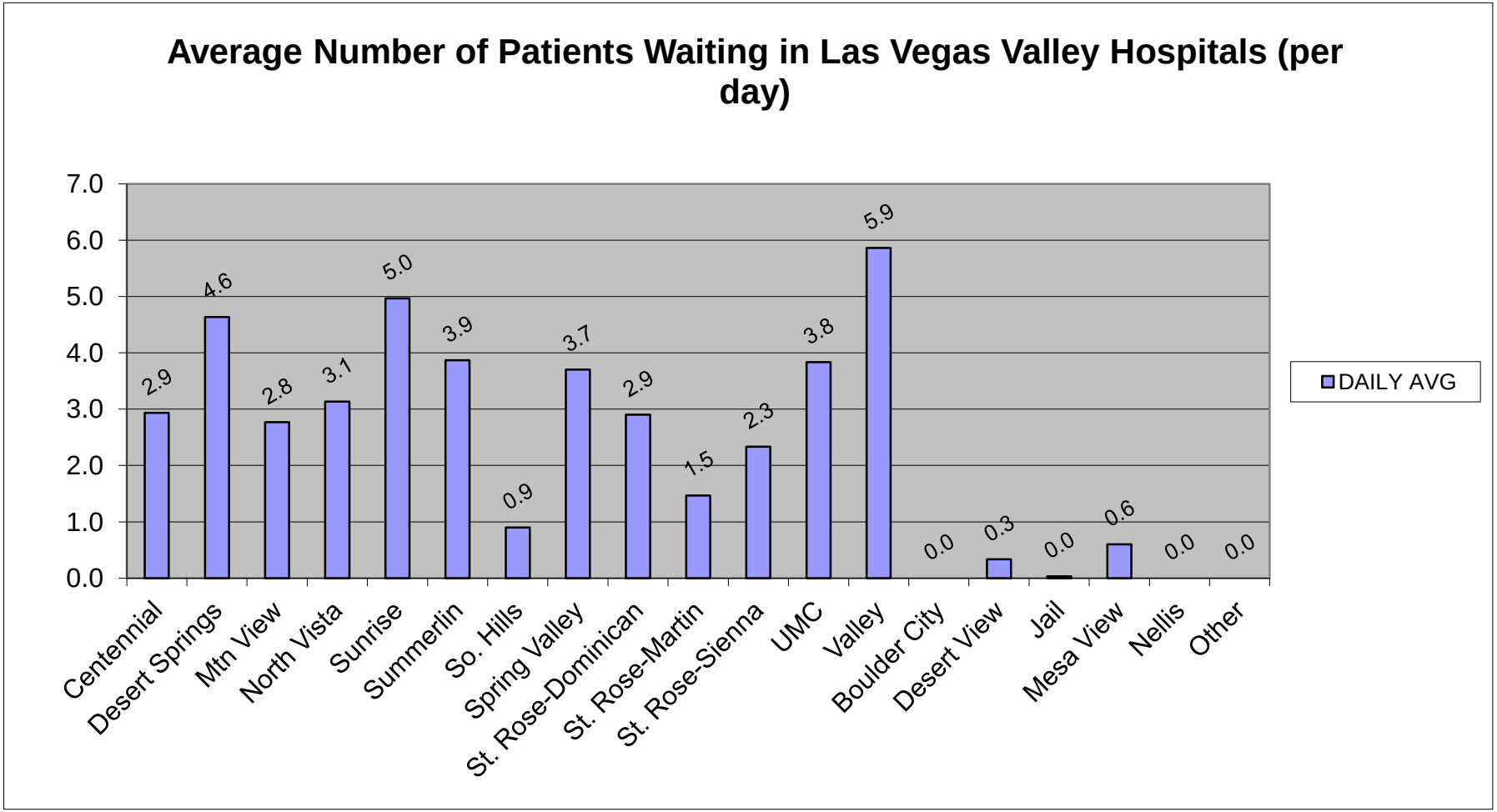
Average Number of Patients Waiting in Las Vegas Valley Hospitals (per day)
7.0
6.0
5.0
4.0
3.0
2.0
1.0
0.0
2.9
4.6
2.8
3.1
5.0
3.9
0.9
3.7
2.9
1.5
2.3
3.8
5.9
0.0
0.3
0.0
0.6
0.0
0.0
Centennial
Desert Springs
Mtn View
North Vista
Sunrise
Summerlin
So. Hills
Spring Valley
St. Rose-Dominican
St. Rose-Martin
St. Rose-Sienna
UMC
Valley
Boulder City
Desert View
Jail
Mesa View
Nellis
Other
DAILY AVG

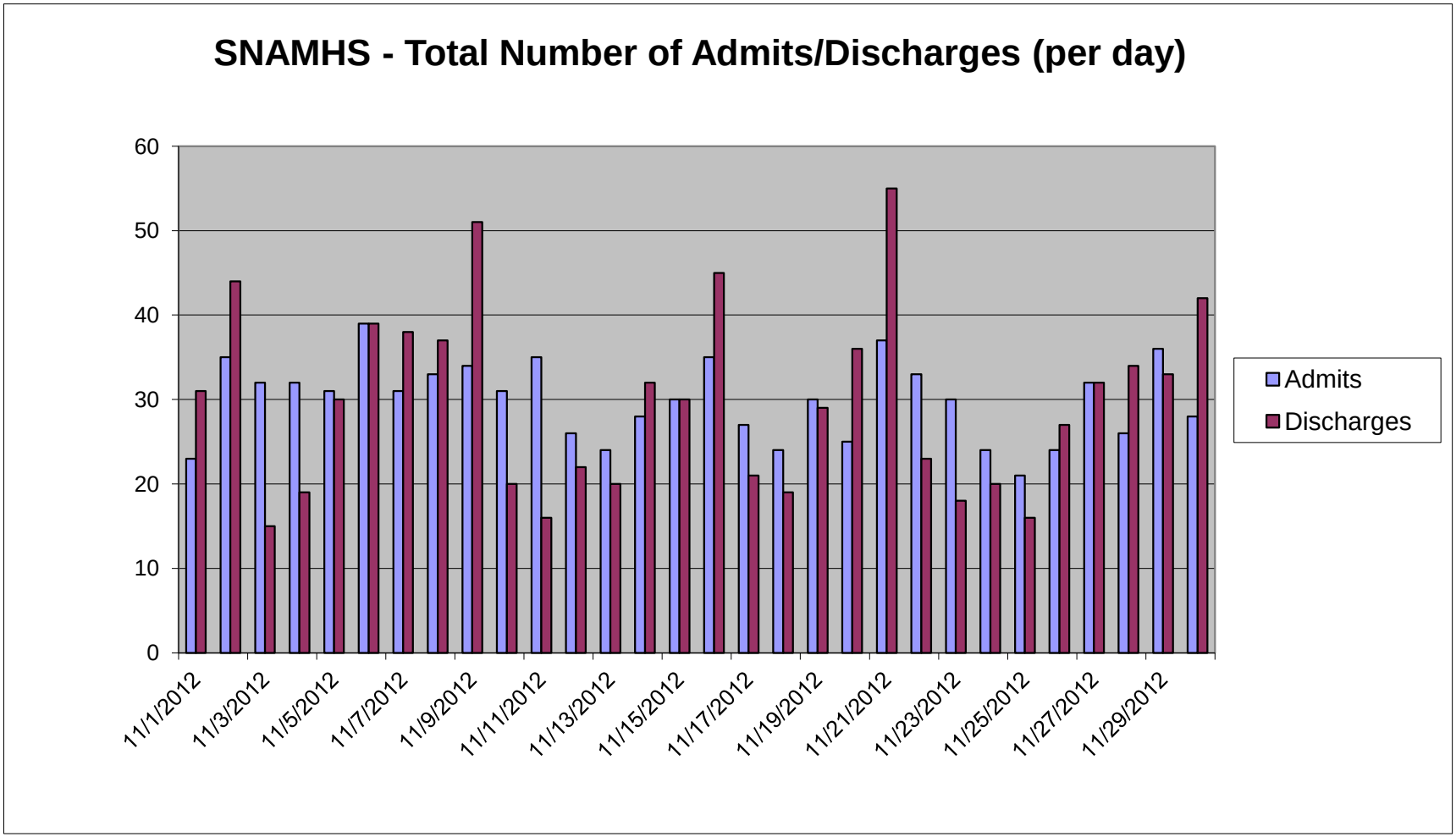
SNAMHS - Total Number of Admits/Discharges (per day)
60
50
40
30
20
10
0
11/1/2012
11/3/2012
11/5/2012
11/7/2012
11/9/2012
11/11/2012
11/13/2012
11/15/2012
11/17/2012
11/19/2012
11/21/2012
11/23/2012
11/25/2012
11/27/2012
11/29/2012
Admits
Discharges

| | SNAMHS IP | SNAMHS POU | NNAMHS IP | NNMAHS POU |
|---|---|---|---|---|
| | | | | |
| 11/1/2012 | 143 | 10 | 9 | 5 |
| 11/2/2012 | 135 | 9 | 13 | 3 |
| 11/3/2012 | 140 | 21 | 13 | 0 |
| 11/4/2012 | 144 | 21 | 13 | 0 |
| 11/5/2012 | 147 | 19 | 10 | 1 |
| 11/6/2012 | 145 | 21 | 9 | 3 |
| 11/7/2012 | 139 | 20 | 8 | 3 |
| 11/8/2012 | 136 | 19 | 8 | 4 |
| 11/9/2012 | 126 | 12 | 7 | 7 |
| 11/10/2012 | 134 | 15 | 9 | 4 |
| 11/11/2012 | 145 | 23 | 11 | 1 |
| 11/12/2012 | 152 | 20 | 11 | 2 |
| 11/13/2012 | 151 | 25 | 10 | 8 |
| 11/14/2012 | 150 | 22 | 11 | 2 |
| 11/15/2012 | 151 | 21 | 12 | 2 |
| 11/16/2012 | 145 | 17 | 10 | 1 |
| 11/17/2012 | 150 | 18 | 10 | 4 |
| 11/18/2012 | 152 | 21 | 11 | 3 |
| 11/19/2012 | 149 | 25 | 12 | 1 |
| 11/20/2012 | 143 | 20 | 13 | 3 |
| 11/21/2012 | 145 | 17 | 10 | 4 |
| 11/22/2012 | 134 | 21 | 10 | 6 |
| 11/23/2012 | 143 | 24 | 11 | 6 |
| 11/24/2012 | 148 | 23 | 13 | 3 |
| 11/25/2012 | 151 | 25 | 13 | 9 |
| 11/26/2012 | 148 | 25 | 14 | 4 |
| 11/27/2012 | 148 | 25 | 10 | 6 |
| 11/28/2012 | 143 | 22 | 11 | 2 |
| 11/29/2012 | 146 | 22 | 12 | 2 |
| 11/30/2012 | 144 | 10 | 13 | 4 |
| | | | | |
| ***AVG*** | **144.23** | **19.77** | **10.90** | **3.43** |
| | | | | |
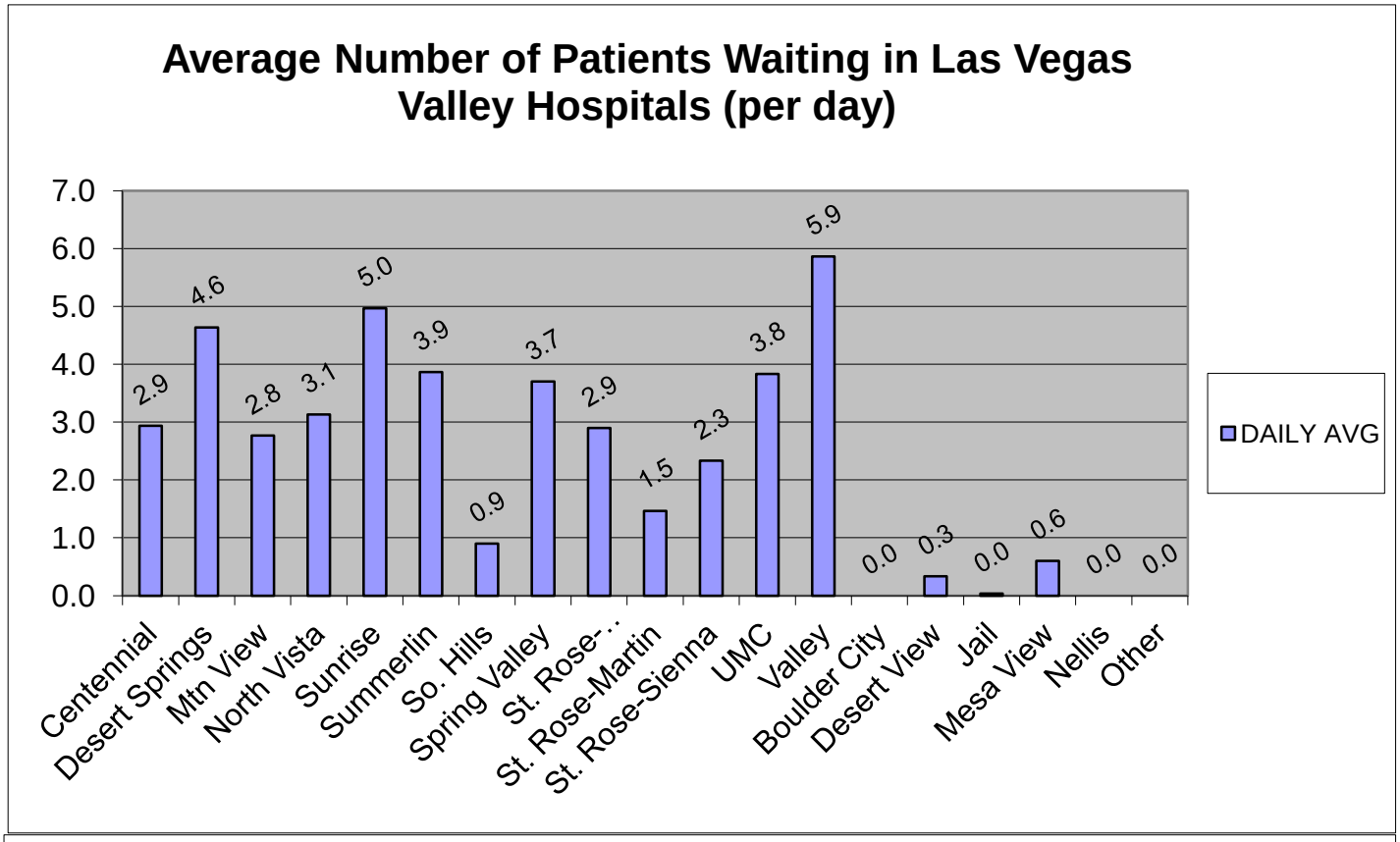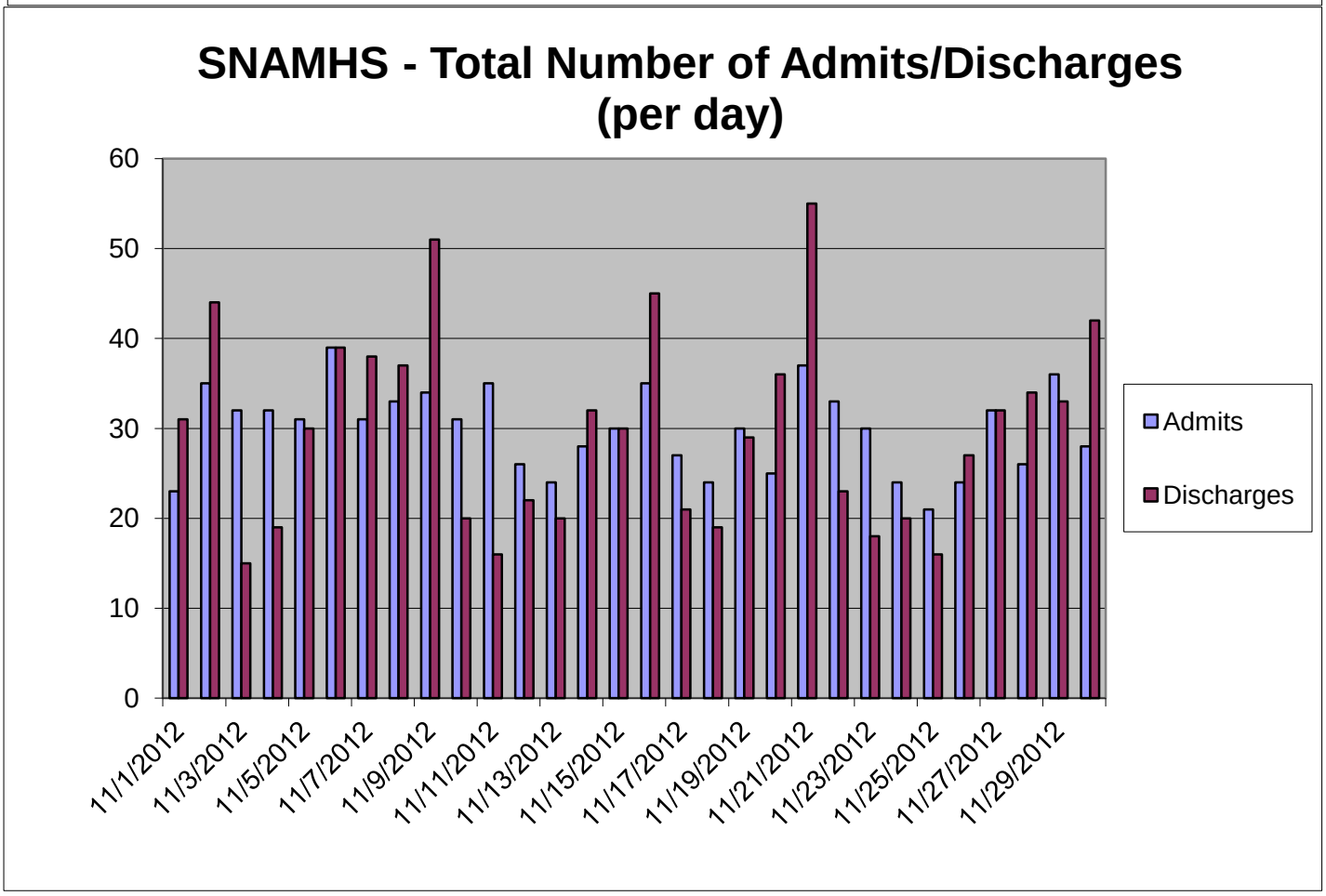
# *Southern Nevada*