MHDS Mental Health Facility
Daily Bed Census

	SNAMHS - 190 Staffed Beds *Southern Nevada Adult Mental Health Services*			**NNAMHS - 50 Staffed Beds** *Northern Nevada Adult Mental Health Services*			**LCC - 66 Budgeted Beds** *Lake's Crossing Center*			**Community Hospitals** *Las Vegas Valley*	**Community Hospitals** *Northern Nevada*	
	Occupied beds (IP/POU)	# Admits	# Discharges	Occupied beds (IP/POU)	# Admits	# Discharges	IP/Wait	# Admits	# Discharges	# of patients waiting on Legal 2000 holds	# of patients waiting IP	/ ER
8/1/2012	164 (141/23)	34	41	23 (14/9)	12	6	56/0	1	0	51	0	4
8/2/2012	160 (139/21)	29	32	20 (13/7)	5	9	57/0	1	0	46	1	1
8/3/2012	157 (139/18)	30	33	19 (12/7)	5	6	57/0	0	0	47	0	3
8/4/2012	163 (144/19)	28	22	21 (14/7)	6	4	57/0	0	0	48	0	0
8/5/2012	168 (148/20)	28	23	21 (16/5)	7	7	57/0	0	0	53	1	0
8/6/2012	175 (154/21)	39	32	21 (13/8)	6	7	58/0	1	0	48		
8/7/2012	174 (156/18)	31	32	20 (16/4)	8	7	57/0	1	2	51	0	0
8/8/2012	171 (151/20)	27	30	20 (15/5)	5	5	57/0	0	0	39	2	0
8/9/2012	169 (150/19)	32	34	22 (13/9)	9	7	59/0	6	4	58	0	3
8/10/2012	166 (140/25)	40	43	21 (14/7)	4	5	59/0	0	0	59	0	4
8/11/2012	176 (146/30)	36	26	20 (16/4)	5	6	59/0	0	0	53	0	2
8/12/2012	180 (155/25)	29	25	18 (16/2)	6	8	59/0	0	0	57		
8/13/2012	174 (155/19)	32	38	14 (10/4)	8	12	59/0	0	0	43	0	0
8/14/2012	178 (155/23)	31	27	15 (9/6)	7	6	58/0	1	2	43	0	0
8/15/2012	168 (148/20)	39	49	16 (9/7)	5	4	58/0	0	0	38		
8/16/2012	175 (154/21)	39	32	15 (8/7)	5	6	56/0	0	2	49		
8/17/2012	165 (148/17)	30	40	17 (11/6)	8	6	56/0	0	0	49	0	0
8/18/2012	173 (151/22)	32	24	19 (12/7)	4	2	56/0	0	0	43	0	0
8/19/2012	172 (153/19)	21	22	19 (13/6)	5	5	56/0	0	0	57		
8/20/2012	174 (151/23)	29	27	19 (14/5)	7	7	56/0	0	0	68	0	0
8/21/2012	175 (152/23)	35	34	14 (10/4)	8	13	56/0	0	0	57		
8/22/2012	167 (144/23)	34	42	12 (10/2)	5	7	56/0	0	0	57	0	0
8/23/2012	169 (145/24)	36	34	10 (8/2)	2	4	61/0	6	1	50	0	0
8/24/2012	156 (137/19)	35	48	13 (9/4)	6	3	60/0	0	1	42	0	6
8/25/2012	161 (141/20)	34	29	18 (13/5)	9	4	60/0	0	0	51	0	1
8/26/2012	174 (147/27)	40	27	18 (13/5)	5	5	60/0	0	0	46		
8/27/2012	172 (153/19)	37	39	12 (9/3)	4	10	61/0	1	0	51	0	0
8/28/2012	170 (152/18)	37	39	9 (5/4)	3	6	60/0	1	2	43	0	2
8/29/2012	172 (152/20)	41	39	10 (6/4)	8	8	60/0	0	0	43	0	0
8/30/2012	172 (150/22)	37	37	14 (7/7)	6	2	58/0	0	2	46	0	0
8/31/2012	168 (149/19)	35	39	9 (5/4)	2	7	58/0	0	0	50	0	0

Southern Nevada

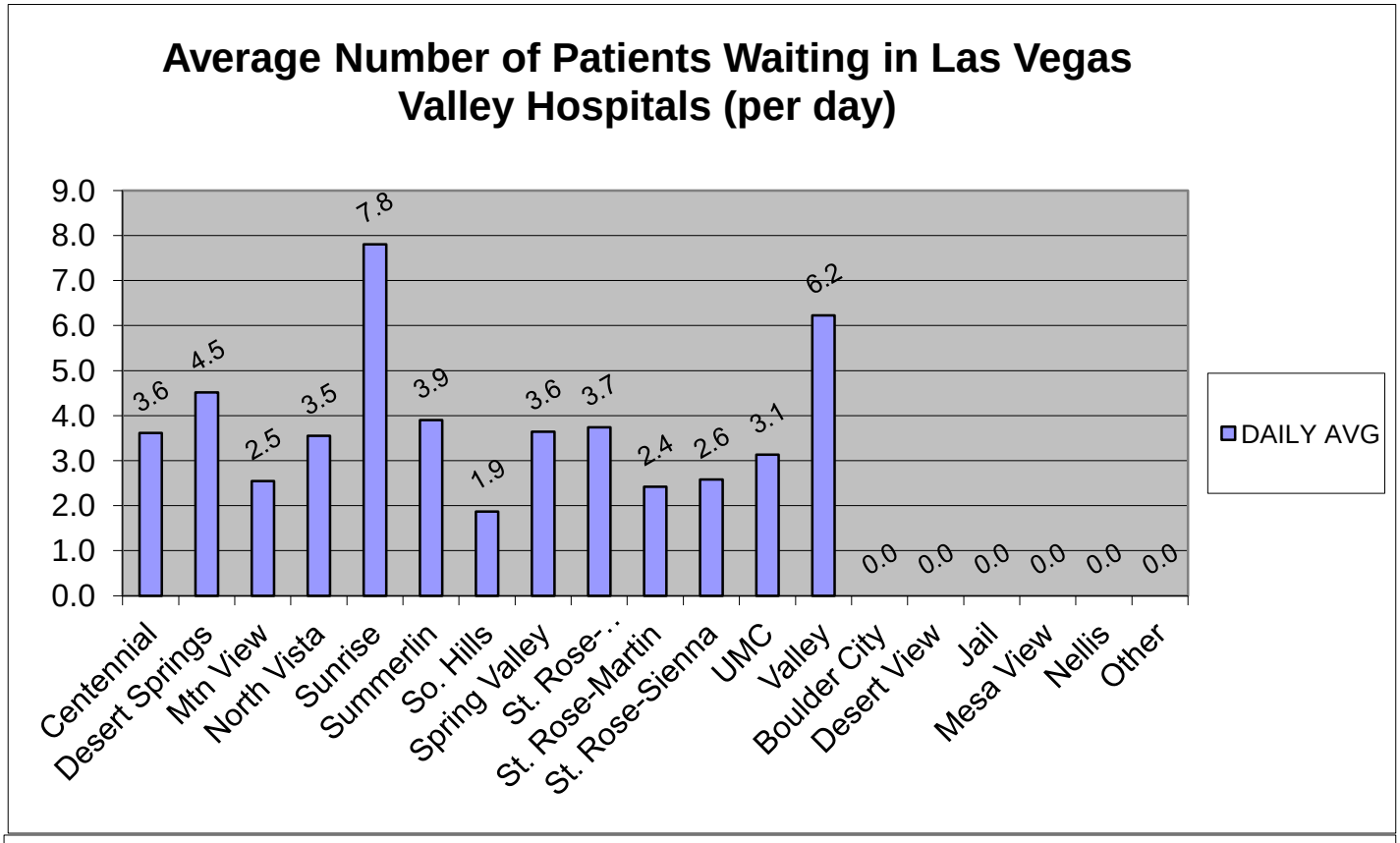

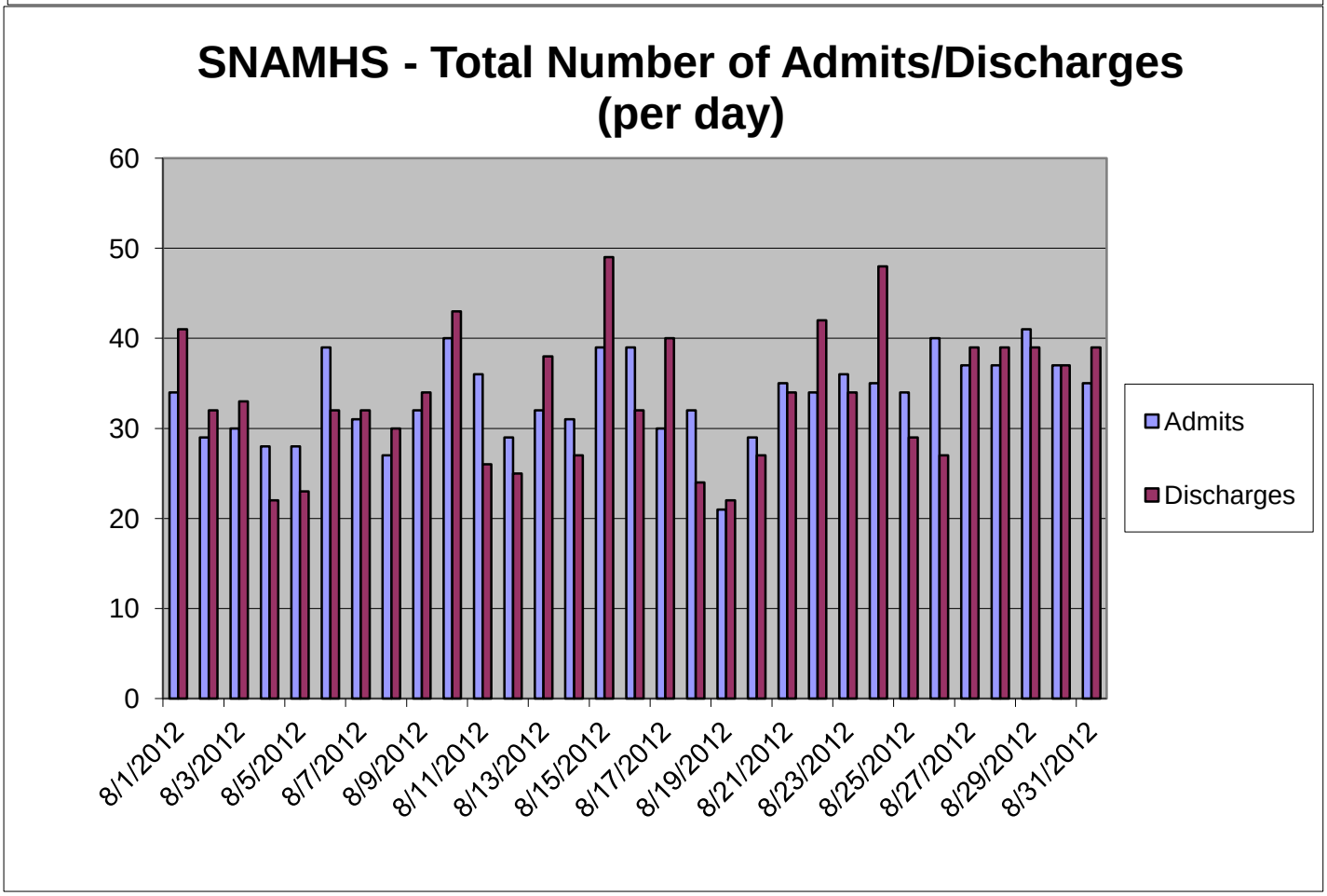

Northern Nevada

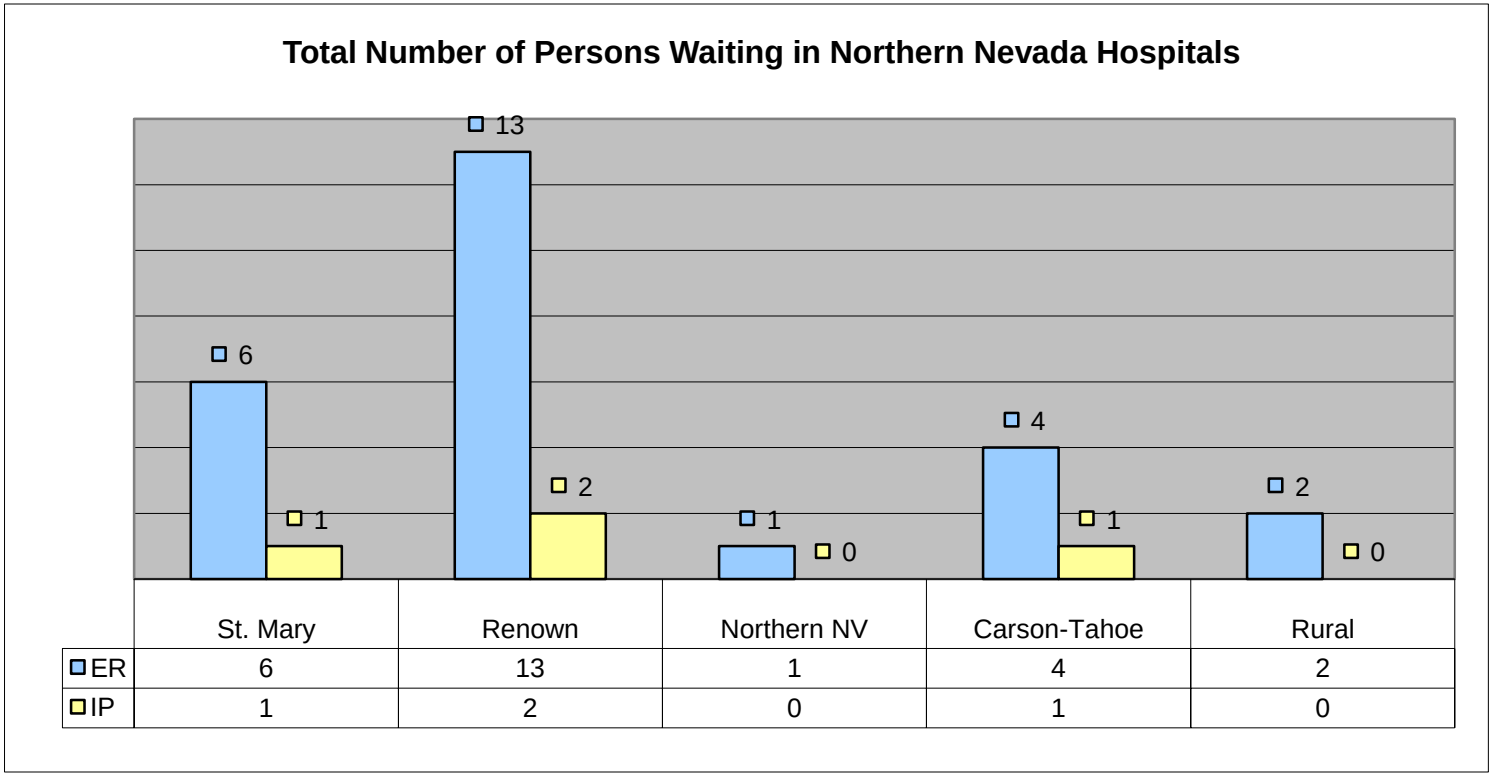

	ER					IP				
Date	**St. Mary**	**Renown**	**Northern NV**	**Carson-Tahoe**	**Rural**	**St. Mary**	**Renown**	**Northern NV**	**Carson-Tahoe**	**Rural**
8/1/2012	3	1								
8/2/2012					1	1				
8/3/2012	1	1	1							
8/5/2012							1			
8/8/2012							1		1	
8/9/2012		1		2						
8/10/2012		3		1						
8/11/2012		2								
8/24/2012	2	3			1					
8/25/2012		1								
8/28/2012		1		1						
Totals	6	13	1	4	2	1	2	0	1	0

	SNAMHS IP	SNAMHS POU	NNAMHS IP	NNMAHS POU
8/1/2012	141	23	14	9
8/2/2012	139	21	13	7
8/3/2012	139	18	12	7
8/4/2012	144	19	14	7
8/5/2012	148	20	16	5
8/6/2012	154	21	13	8
8/7/2012	156	18	16	4
8/8/2012	151	20	15	5
8/9/2012	150	19	13	9
8/10/2012	140	26	14	7
8/11/2012	146	30	16	4
8/12/2012	155	25	16	2
8/13/2012	155	19	10	4
8/14/2012	155	23	9	6
8/15/2012	148	20	9	7
8/16/2012	154	21	8	7
8/17/2012	148	17	11	6
8/18/2012	151	22	12	7
8/19/2012	153	19	13	6
8/20/2012	151	23	14	5
8/21/2012	152	23	10	4
8/22/2012	144	23	10	2
8/23/2012	145	24	8	2
8/24/2012	137	19	9	4
8/25/2012	141	20	13	5
8/26/2012	147	27	13	5
8/27/2012	153	19	9	3
8/28/2012	152	18	5	4
8/29/2012	152	20	6	4
8/30/2012	150	22	7	7
8/31/2012	149	19	5	4
AVG	**148.39**	**21.23**	**11.39**	**5.35**

NNAMHS INPATIENT SERVICES

Jul-08	24.0	5.3
Aug-08	27.1	5.6
Sep-08	24.7	6.1
Oct-08	27.9	5.5
Nov-08	24.5	4.7
Dec-08	24.5	3.9
Jan-09	25.8	4.8
Feb-09	22.0	4.1
Mar-09	19.4	3.0
Apr-09	24.2	4.1
May-09	28.7	3.7
Jun-09	21.1	3.4
FY2009 Totals	**293.9**	**54.2**
Jul-09	25	3.4
Aug-09	15.8	3.2
Sep-09	19.8	5.0
Oct-09	22.9	4.1
Nov-09	21.8	4.3
Dec-09	18.5	4.4
Jan-10	16.7	4.5
Feb-10	17.1	3.5
Mar-10	19.6	3.1
Apr-10	19.9	4.6
May-10	17.4	5.4
Jun-10	14.8	4.1
FY2010 Totals	**229.3**	**49.6**
Jul-10	14.7	4.2
Aug-10	18.6	4.4
Sep-10	17.6	6.0
Oct-10	16.9	6.4
Nov-10	14.2	4.8
Dec-10	9.6	4.2
Jan-11	14.5	4.9
Feb-11	16.5	6.0
Mar-11	13.0	4.9
Apr-11	15.5	5.2
May-11	18.1	5.8
Jun-11	15.2	6.4
FY2011 Totals	**184.3**	**63.1**
Jul-11	13.9	6.4
Aug-11	13.1	6.5
Sep-11	12.9	5.7
Oct-11	14.9	5.6
Nov-11	14.5	5.1
Dec-11	9.4	5.2
Jan-12	11.9	5.3
Feb-12	13.0	5.6
Mar-12	17.3	5.3
Apr-12	18.2	5.1
May-12	21.7	5.1
Jun-12	20.1	4.0
FY2012 Totals	**180.8**	**64.9**
Jul-12	15.6	4.3
Aug-12	11.4	5.4
Sep-12		
Oct-12		
Nov-12		
Dec-12		
Jan-13		
Feb-13		
Mar-13		
Apr-13		
May-13		
Jun-13		
FY2013 Totals	**27.0**	**9.7**

SNAMHS INPATIENT SERVICES

Jul-08	183.8	29.8
Aug-08	182.5	29.2
Sep-08	189.1	31.1
Oct-08	186.4	35.1
Nov-08	177.7	37.8
Dec-08	169.7	35.1
Jan-09	175.1	38.2
Feb-09	177.3	35.4
Mar-09	173.7	37.5
Apr-09	180.4	31.1
May-09	171.4	31.3
Jun-09	182.6	26.7
FY2009 Totals	**2,149.7**	**398.3**
Jul-09	178.2	18.6
Aug-09	174.6	20.8
Sep-09	174.6	25.3
Oct-09	164.8	27.4
Nov-09	158.7	26.9
Dec-09	156.2	23.8
Jan-10	163.8	27.8
Feb-10	147.1	28.3
Mar-10	148.3	27.9
Apr-10	148.1	22.6
May-10	143.8	24.3
Jun-10	145.6	21.9
FY2010 Totals	**1,903.8**	**295.6**
Jul-10	149.6	21.8
Aug-10	144.3	20.8
Sep-10	134.9	20.6
Oct-10	128.4	21.0
Nov-10	132.5	19.5
Dec-10	125.6	19.3
Jan-11	142.0	22.2
Feb-11	132.6	19.5
Mar-11	135.5	18.6
Apr-11	125.0	18.1
May-11	138.2	18.8
Jun-11	133.8	18.0
FY2011 Totals	**1622.4**	**238.2**
Jul-11	132.3	16.5
Aug-11	120.8	17.6
Sep-11	127.9	17.9
Oct-11	142.8	19.3
Nov-11	142.1	19.4
Dec-11	138.4	17.8
Jan-12	135.1	19.6
Feb-12	140.8	19.5
Mar-12	139.7	18.0
Apr-12	144.2	18.9
May-12	143.0	20.2
Jun-12	143.1	19.7
FY2012 Totals	**1650.1**	**224.3**
Jul-12	150.0	20.4
Aug-12	148.4	21.2
Sep-12		
Oct-12		
Nov-12		
Dec-12		
Jan-13		
Feb-13		
Mar-13		
Apr-13		
May-13		
Jun-13		
FY2013 Totals	**298.4**	**41.6**