# MHDS Mental Health Facility
# Daily Bed Census

| | **SNAMHS - 190 Staffed Beds** *Southern Nevada Adult Mental Health Services* | | | **NNAMHS - 50 Staffed Beds** *Northern Nevada Adult Mental Health Services* | | | **LCC - 66 Budgeted Beds** *Lake's Crossing Center* | | | **Community Hospitals** *Las Vegas Valley* | **Community Hospitals** *Northern Nevada* | |
|---|---|---|---|---|---|---|---|---|---|---|---|---|
| | Occupied beds (IP/POU) | # Admits | # Discharges | Occupied beds (IP/POU) | # Admits | # Discharges | IP/Wait | # Admits | # Discharges | # of patients waiting on Legal 2000 holds | # of patients waiting IP | / ER |
| 6/1/2012 | 152 (134/18) | 30 | 40 | 21 (16/5) | 7 | 4 | 53/0 | 0 | 0 | 43 | 0 | 0 |
| 6/2/2012 | 157 (141/16) | 32 | 27 | 19 (16/3) | 0 | 2 | 53/0 | 0 | 0 | 41 | 0 | 0 |
| 6/3/2012 | 171 (149/22) | 33 | 19 | 19 (16/3) | 3 | 3 | 53/0 | 0 | 0 | 42 | 0 | 0 |
| 6/4/2012 | 172 (147/25) | 23 | 22 | 18 (14/4) | 4 | 4 | 53/0 | 0 | 0 | 60 | 0 | 0 |
| 6/5/2012 | 161 (140/21 | 28 | 39 | 19 (16/3) | 4 | 3 | 53/0 | 0 | 0 | 61 | 0 | 0 |
| 6/6/2012 | 156 (139/17) | 38 | 43 | 20 (18/2 | 3 | 3 | 52/0 | 0 | 1 | 59 | 0 | 0 |
| 6/7/2012 | 160 (139/21) | 35 | 31 | 21 (16/5) | 6 | 5 | 57/0 | 6 | 1 | 47 | 0 | 0 |
| 6/8/2012 | 153 (134/19) | 26 | 33 | 17 (13/4) | 2 | 6 | 57/0 | 0 | 0 | 53 | 0 | 0 |
| 6/9/2012 | 165 (142/23) | 32 | 20 | 20 (16/4) | 6 | 3 | 57/0 | 0 | 0 | 34 | 0 | 0 |
| 6/10/2012 | 163 (148/15) | 22 | 24 | 21 (17/4) | 5 | 4 | 57/0 | 0 | 0 | 40 | 0 | 0 |
| 6/11/2012 | 167 (150/17) | 32 | 28 | 21 (16/5) | 4 | 4 | 57/0 | 0 | 0 | 47 | 0 | 0 |
| 6/12/2012 | 169 (146/23) | 31 | 29 | 19 (16/3) | 5 | 7 | 53/0 | 0 | 4 | 45 | 0 | 0 |
| 6/13/2012 | 150 (131/19 | 25 | 44 | 24 (20/4) | 9 | 4 | 53/0 | 0 | 0 | 44 | 0 | 0 |
| 6/14/2012 | 150 (135/15) | 35 | 35 | 26 (21/5) | 5 | 3 | 52/0 | 0 | 1 | 44 | 0 | 0 |
| 6/15/2012 | 149 (130/19) | 33 | 34 | 27 (19/8) | 7 | 6 | 51/0 | 0 | 1 | 60 | 0 | 0 |
| 6/16/2012 | 162 (143/19) | 36 | 23 | 27 (21/6) | 7 | 7 | 51/0 | 0 | 0 | 44 | 0 | 0 |
| 6/17/2012 | 169 (149/20 | 25 | 18 | 28 (23/5 | 5 | 4 | 51/0 | 0 | 0 | 60 | 0 | 0 |
| 6/18/2012 | 170 (148/22) | 27 | 26 | 22 (19/3) | 8 | 14 | 52/0 | 1 | 0 | 61 | 0 | 0 |
| 6/19/2012 | 169 (146/23) | 24 | 25 | 24 (20/4) | 8 | 6 | 53/0 | 1 | 0 | 67 | 0 | 0 |
| 6/20/2012 | 164 (142/22) | 32 | 27 | 25 (22/3) | 7 | 6 | 52/0 | 0 | 1 | 64 | 0 | 2 |
| 6/21/2012 | 170 (145/25) | 32 | 26 | 28 (23/5) | 7 | 4 | 55/0 | 6 | 3 | 67 | 0 | 0 |
| 6/22/2012 | 164 (149/15) | 38 | 44 | 29 (25/4) | 9 | 8 | 55/0 | 0 | 0 | 69 | 0 | 0 |
| 6/23/2012 | 177 (153/24) | 31 | 18 | 28 (25/3) | 2 | 3 | 55/0 | 0 | 0 | 68 | 0 | 0 |
| 6/24/2012 | 178 (157/21) | 15 | 14 | 29 (25/4) | 6 | 5 | 55/0 | 0 | 0 | 76 | 0 | 0 |
| 6/25/2012 | 169 (154/15) | 19 | 28 | 31 (25/6) | 6 | 4 | 55/0 | 0 | 0 | 68 | 0 | 2 |
| 6/26/2012 | 172 (149/23) | 32 | 29 | 29 (24/5) | 10 | 12 | 55/0 | 0 | 0 | 68 | 0 | 0 |
| 6/27/2012 | 168 (148/20) | 31 | 35 | 26 (22/4) | 4 | 6 | 56/0 | 1 | 0 | 60 | 0 | 0 |
| 6/28/2012 | 167 (142/25) | 33 | 34 | 28 (24/4) | 8 | 6 | 57/0 | 2 | 1 | 62 | 0 | 0 |
| 6/29/2012 | 152 (132/20 | 36 | 51 | 26 (22/4) | 4 | 6 | 57/0 | 0 | 0 | 58 | 0 | 0 |
| 6/30/2012 | 159 (139/20) | 30 | 23 | 26 (25/1) | 3 | 6 | 57/0 | 0 | 0 | 49 | 0 | 0 |
| | | | | | | | | | | | | |

# *Southern Nevada*

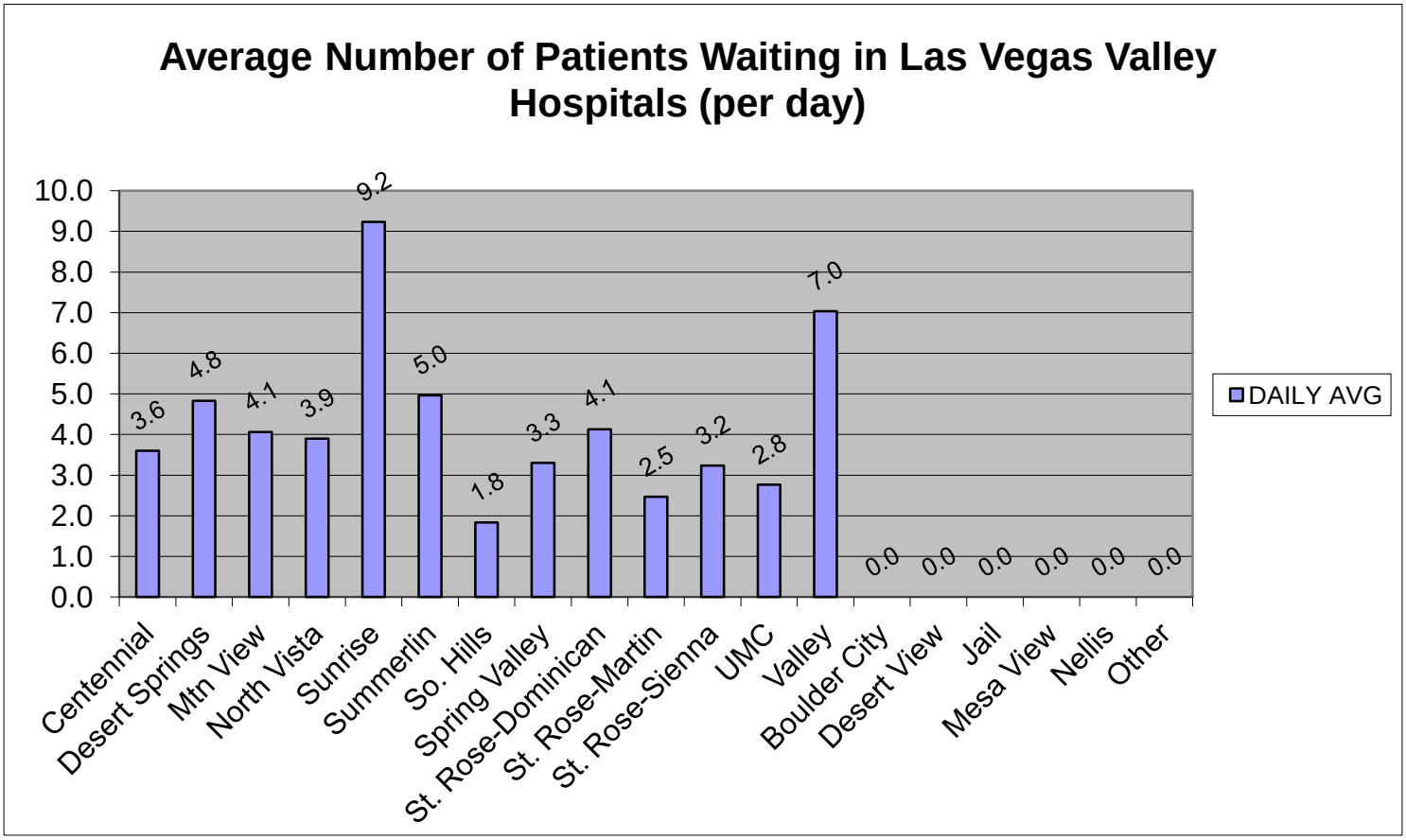


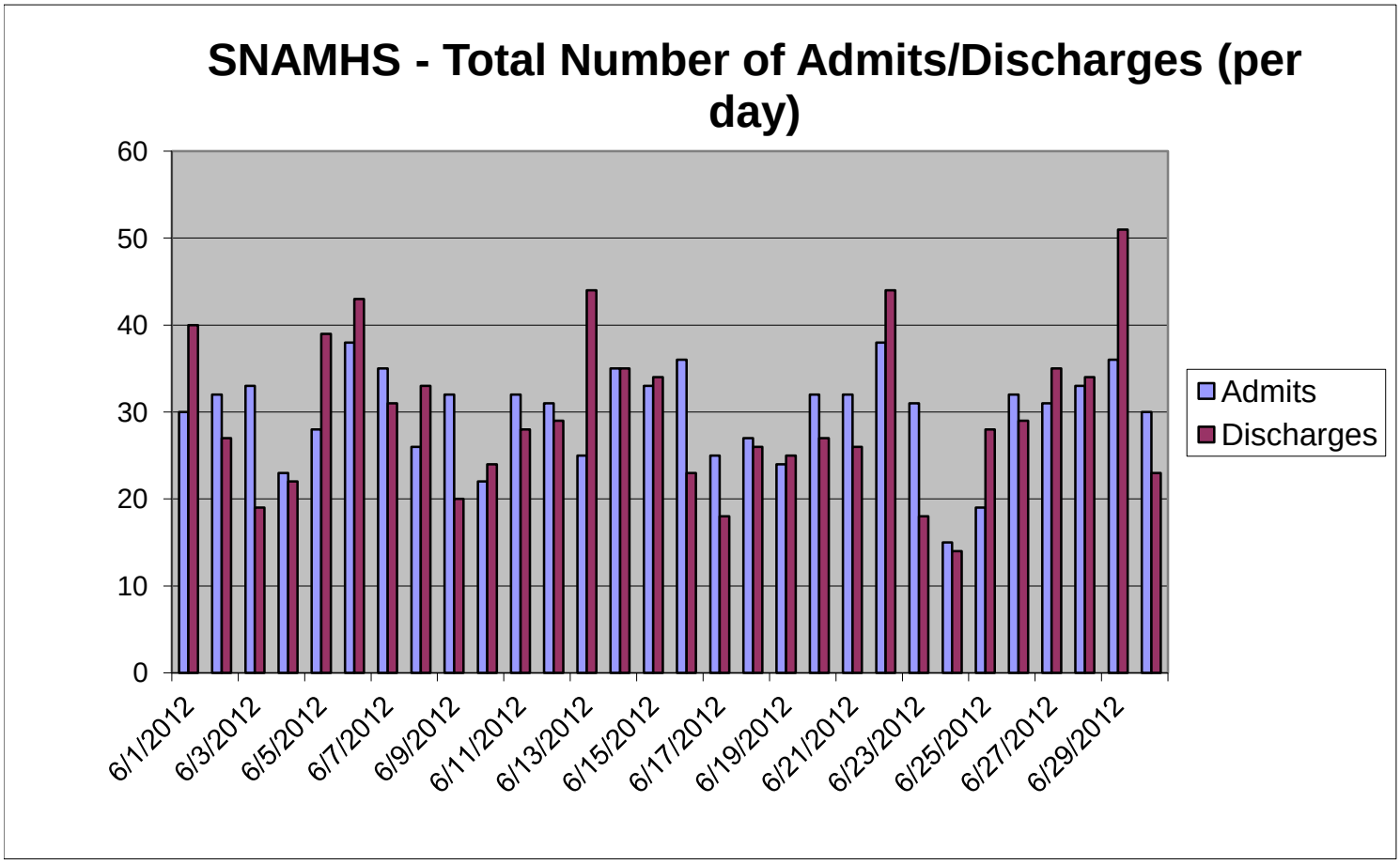

# *Northern Nevada*

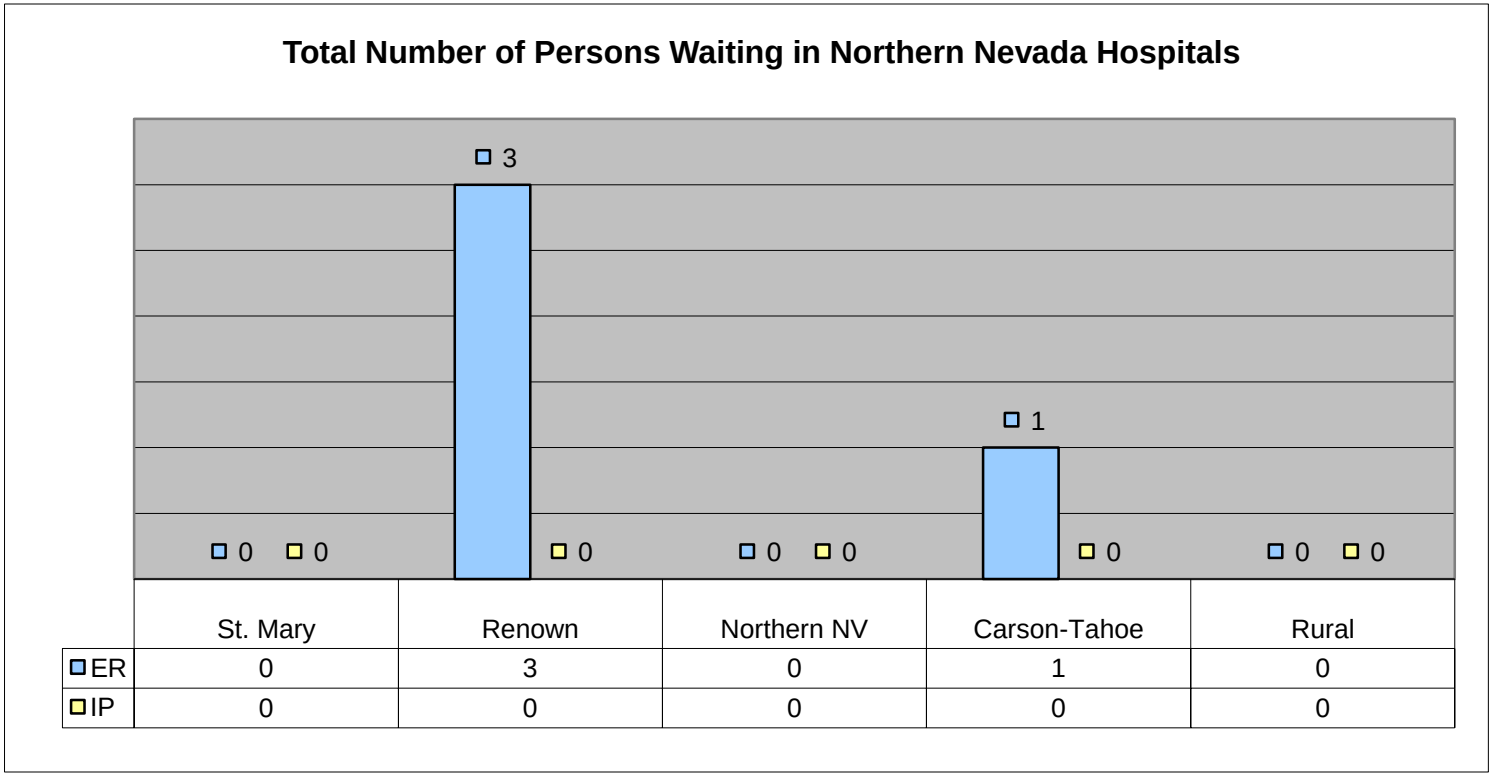


| | ER | | | | | IP | | | | |
|---|---|---|---|---|---|---|---|---|---|---|
| **Date** | **St. Mary** | **Renown** | **Northern NV** | **Carson-Tahoe** | **Rural** | **St. Mary** | **Renown** | **Northern NV** | **Carson-Tahoe** | **Rural** |
| 6/20/2012 | | 2 | | | | | | | | |
| 6/25/2012 | | 1 | | 1 | | | | | | |
| | | | | | | | | | | |
| | | | | | | | | | | |
| | | | | | | | | | | |
| | | | | | | | | | | |
| | | | | | | | | | | |
| | | | | | | | | | | |
| | | | | | | | | | | |
| | | | | | | | | | | |
| | | | | | | | | | | |
| | | | | | | | | | | |
| | | | | | | | | | | |
| | | | | | | | | | | |
| *Totals* | 0 | 3 | 0 | 1 | 0 | 0 | 0 | 0 | 0 | 0 |

| | SNAMHS IP | SNAMHS POU | NNAMHS IP | NNMAHS POU |
|---|---|---|---|---|
| | | | | |
| 6/1/2012 | 134 | 18 | 16 | 5 |
| 6/2/2012 | 141 | 16 | 16 | 3 |
| 6/3/2012 | 149 | 22 | 16 | 3 |
| 6/4/2012 | 140 | 15 | 24 | 3 |
| 6/5/2012 | 139 | 17 | 18 | 2 |
| 6/6/2012 | 139 | 21 | 16 | 5 |
| 6/7/2012 | 139 | 21 | 16 | 5 |
| 6/8/2012 | 134 | 19 | 13 | 4 |
| 6/9/2012 | 142 | 23 | 16 | 4 |
| 6/10/2012 | 148 | 15 | 17 | 4 |
| 6/11/2012 | 150 | 17 | 16 | 2 |
| 6/12/2012 | 146 | 23 | 16 | 3 |
| 6/13/2012 | 134 | 19 | 20 | 4 |
| 6/14/2012 | 135 | 15 | 21 | 5 |
| 6/15/2012 | 130 | 19 | 19 | 8 |
| 6/16/2012 | 143 | 19 | 21 | 6 |
| 6/17/2012 | 149 | 20 | 23 | 5 |
| 6/18/2012 | 148 | 22 | 19 | 3 |
| 6/19/2012 | 146 | 23 | 20 | 4 |
| 6/20/2012 | 142 | 22 | 22 | 3 |
| 6/21/2012 | 142 | 22 | 22 | 3 |
| 6/22/2012 | 149 | 15 | 25 | 4 |
| 6/23/2012 | 153 | 24 | 25 | 3 |
| 6/24/2012 | 157 | 21 | 25 | 4 |
| 6/25/2012 | 154 | 15 | 25 | 6 |
| 6/26/2012 | 149 | 23 | 24 | 5 |
| 6/27/2012 | 148 | 20 | 22 | 4 |
| 6/28/2012 | 142 | 25 | 24 | 4 |
| 6/29/2012 | 132 | 20 | 22 | 4 |
| 6/30/2012 | 139 | 20 | 25 | 1 |
| | | | | |
| ***AVG*** | **143.10** | **19.70** | **20.13** | **3.97** |
| | | | | |

| NNAMHS INPATIENT SERVICES | | | SNAMHS INPATIENT SERVICES | | |
|---|---|---|---|---|---|
| **Month/ Year** | **Inpatient Average Daily Census** | **POU Average Daily Census** | **Month/ Year** | **Inpatient Average Daily Census** | **POU Average Daily Census** |
| | | | | | |
| Jul-07 | 16.3 | 4.6 | Jul-07 | 191.8 | 11.6 |
| Aug-07 | 15.3 | 4.5 | Aug-07 | 190.6 | 10.5 |
| Sep-07 | 15.1 | 4.9 | Sep-07 | 188.0 | 13.0 |
| Oct-07 | 32.0 | 5.9 | Oct-07 | 177.0 | 13.5 |
| Nov-07 | 36.5 | 6.8 | Nov-07 | 180.5 | 15.4 |
| Dec-07 | 33.4 | 6.9 | Dec-07 | 177.0 | 17.5 |
| Jan-08 | 28.8 | 6.1 | Jan-08 | 173.2 | 21.6 |
| Feb-08 | 25.4 | 6.8 | Feb-08 | 186.1 | 20.3 |
| Mar-08 | 22.5 | 5.2 | Mar-08 | 186.4 | 20.0 |
| Apr-08 | 24.8 | 6.1 | Apr-08 | 182.4 | 23.7 |
| May-08 | 24.5 | 6.2 | May-08 | 185.3 | 29.7 |
| Jun-08 | 25.4 | 4.8 | Jun-08 | 184.4 | 34.1 |
| **FY2008 Totals** | **300.0** | **68.8** | **FY2008 Totals** | **2,202.7** | **230.9** |
| | | | | | |
| Jul-08 | 24.0 | 5.3 | Jul-08 | 183.8 | 29.8 |
| Aug-08 | 27.1 | 5.6 | Aug-08 | 182.5 | 29.2 |
| Sep-08 | 24.7 | 6.1 | Sep-08 | 189.1 | 31.1 |
| Oct-08 | 27.9 | 5.5 | Oct-08 | 186.4 | 35.1 |
| Nov-08 | 24.5 | 4.7 | Nov-08 | 177.7 | 37.8 |
| Dec-08 | 24.5 | 3.9 | Dec-08 | 169.7 | 35.1 |
| Jan-09 | 25.8 | 4.8 | Jan-09 | 175.1 | 38.2 |
| Feb-09 | 22.0 | 4.1 | Feb-09 | 177.3 | 35.4 |
| Mar-09 | 19.4 | 3.0 | Mar-09 | 173.7 | 37.5 |
| Apr-09 | 24.2 | 4.1 | Apr-09 | 180.4 | 31.1 |
| May-09 | 28.7 | 3.7 | May-09 | 171.4 | 31.3 |
| Jun-09 | 21.1 | 3.4 | Jun-09 | 182.6 | 26.7 |
| **FY2009 Totals** | **293.9** | **54.2** | **FY2009 Totals** | **2,149.7** | **398.3** |
| | | | | | |
| Jul-09 | 25 | 3.4 | Jul-09 | 178.2 | 18.6 |
| Aug-09 | 15.8 | 3.2 | Aug-09 | 174.6 | 20.8 |
| Sep-09 | 19.8 | 5.0 | Sep-09 | 174.6 | 25.3 |
| Oct-09 | 22.9 | 4.1 | Oct-09 | 164.8 | 27.4 |
| Nov-09 | 21.8 | 4.3 | Nov-09 | 158.7 | 26.9 |
| Dec-09 | 18.5 | 4.4 | Dec-09 | 156.2 | 23.8 |
| Jan-10 | 16.7 | 4.5 | Jan-10 | 163.8 | 27.8 |
| Feb-10 | 17.1 | 3.5 | Feb-10 | 147.1 | 28.3 |
| Mar-10 | 19.6 | 3.1 | Mar-10 | 148.3 | 27.9 |
| Apr-10 | 19.9 | 4.6 | Apr-10 | 148.1 | 22.6 |
| May-10 | 17.4 | 5.4 | May-10 | 143.8 | 24.3 |
| Jun-10 | 14.8 | 4.1 | Jun-10 | 145.6 | 21.9 |
| **FY2010 Totals** | **229.3** | **49.6** | **FY2010 Totals** | **1,903.8** | **295.6** |
| | | | | | |
| Jul-10 | 14.7 | 4.2 | Jul-10 | 149.6 | 21.8 |
| Aug-10 | 18.6 | 4.4 | Aug-10 | 144.3 | 20.8 |
| Sep-10 | 17.6 | 6.0 | Sep-10 | 134.9 | 20.6 |
| Oct-10 | 16.9 | 6.4 | Oct-10 | 128.4 | 21.0 |
| Nov-10 | 14.2 | 4.8 | Nov-10 | 132.5 | 19.5 |
| Dec-10 | 9.6 | 4.2 | Dec-10 | 125.6 | 19.3 |
| Jan-11 | 14.5 | 4.9 | Jan-11 | 142.0 | 22.2 |
| Feb-11 | 16.5 | 6.0 | Feb-11 | 132.6 | 19.5 |
| Mar-11 | 13.0 | 4.9 | Mar-11 | 135.5 | 18.6 |
| Apr-11 | 15.5 | 5.2 | Apr-11 | 125.0 | 18.1 |
| May-11 | 18.1 | 5.8 | May-11 | 138.2 | 18.8 |
| Jun-11 | 15.2 | 6.4 | Jun-11 | 133.8 | 18.0 |
| **FY2011 Totals** | **184.3** | **63.1** | **FY2011 Totals** | **1622.4** | **238.2** |
| | | | | | |
| Jul-11 | 13.9 | 6.4 | Jul-11 | 132.3 | 16.5 |
| Aug-11 | 13.1 | 6.5 | Aug-11 | 120.8 | 17.6 |
| Sep-11 | 12.9 | 5.7 | Sep-11 | 127.9 | 17.9 |
| Oct-11 | 14.9 | 5.6 | Oct-11 | 142.8 | 19.3 |
| Nov-11 | 14.5 | 5.1 | Nov-11 | 142.1 | 19.4 |
| Dec-11 | 9.4 | 5.2 | Dec-11 | 138.4 | 17.8 |
| Jan-12 | 11.9 | 5.3 | Jan-12 | 135.1 | 19.6 |
| Feb-12 | 13.0 | 5.6 | Feb-12 | 140.8 | 19.5 |
| Mar-12 | 17.3 | 5.3 | Mar-12 | 139.7 | 18.0 |
| Apr-12 | 18.2 | 5.1 | Apr-12 | 144.2 | 18.9 |
| May-12 | 21.7 | 5.1 | May-12 | 143.0 | 20.2 |
| Jun-12 | 20.1 | 4.0 | Jun-12 | 143.1 | 19.7 |
| **FY2012 Totals** | **180.8** | **64.9** | **FY2012 Totals** | **1650.1** | **224.3** |