MHDS Mental Health Facility
Daily Bed Census

	SNAMHS - 190 Staffed Beds *Southern Nevada Adult Mental Health Services*			NNAMHS - 50 Staffed Beds *Northern Nevada Adult Mental Health Services*			LCC - 66 Budgeted Beds *Lake's Crossing Center*			Community Hospitals *Las Vegas Valley*	Community Hospitals *Northern Nevada*	
Date	IP/POU	# Admits	# Discharges	IP/POU	# Admits	# Discharges	IP/POU	# Admits	# Discharges	# of patients waiting on Legal 2000 holds	# of patients waiting IP	/ ER
9/1/2011	129	24	35	21	6	8	58	6	4	40		
9/2/2011	120	34	43	22	6	5	58			43	0	0
9/3/2011	133	34	21	19	4	7	58			39		
9/4/2011	141	26	18	18	4	5	58			37		
9/5/2011	151	23	13	19	6	5	58			42	0	0
9/6/2011	137	18	32	16	7	10	58			48		
9/7/2011	139	24	22	15	5	6	58			50		
9/8/2011	137	28	29	20	10	5	57		1	48	0	0
9/9/2011	130	31	38	22	4	2	57			48	0	3
9/10/2011	140	32	22	19	5	8	57			46	0	0
9/11/2011	140	24	24	22	6	3	57			44		
9/12/2011	149	31	22	18	5	9	57			40	0	0
9/13/2011	150	26	25	16	4	6	56		1	54	0	0
9/14/2011	155	31	26	15	3	4	56			48	0	0
9/15/2011	145	27	37	15	6	6	58	6	4	55	0	0
9/16/2011	143	30	32	19	6	2	58			60	0	0
9/17/2011	152	32	23	21	8	6	58			61	0	0
9/18/2011	154	18	16	18	2	5	58			42		
9/19/2011	152	23	25	13	4	9	58			41		
9/20/2011	154	25	23	16	4	1	58			35	0	0
9/21/2011	153	25	26	19	7	4	58			43	0	0
9/22/2011	151	32	34	21	9	7	56		2	35	0	0
9/23/2011	143	24	32	22	8	7	56			36	0	0
9/24/2011	157	36	22	23	8	7	56			41	0	0
9/25/2011	162	22	17	21	5	7	56			38	0	0
9/26/2011	155	21	28	16	3	8	56			56	0	0
9/27/2011	157	32	30	18	7	5	54		2	45	0	0
9/28/2011	156	32	33	19	8	7	54			33	0	0
9/29/2011	151	21	26	17	9	11	54	1	1	39	0	0
9/30/2011	136	33	48	18	3	2	54			39	0	0
										0		

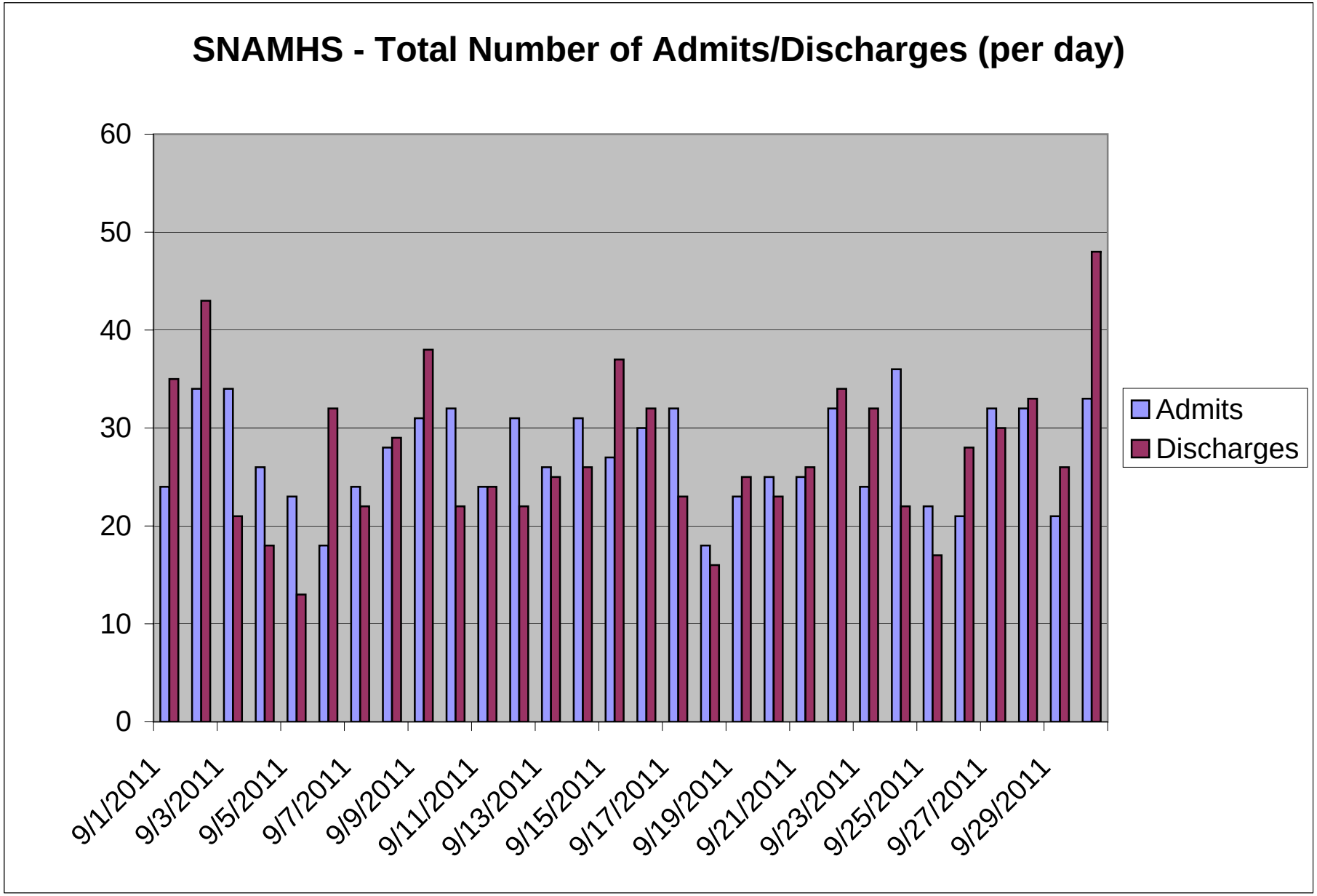
SNAMHS - Total Number of Admits/Discharges (per day)
60
50
40
30
20
10
0
9/1/2011
9/3/2011
9/5/2011
9/7/2011
9/9/2011
9/11/2011
9/13/2011
9/15/2011
9/17/2011
9/19/2011
9/21/2011
9/23/2011
9/25/2011
9/27/2011
9/29/2011
Admits
Discharges

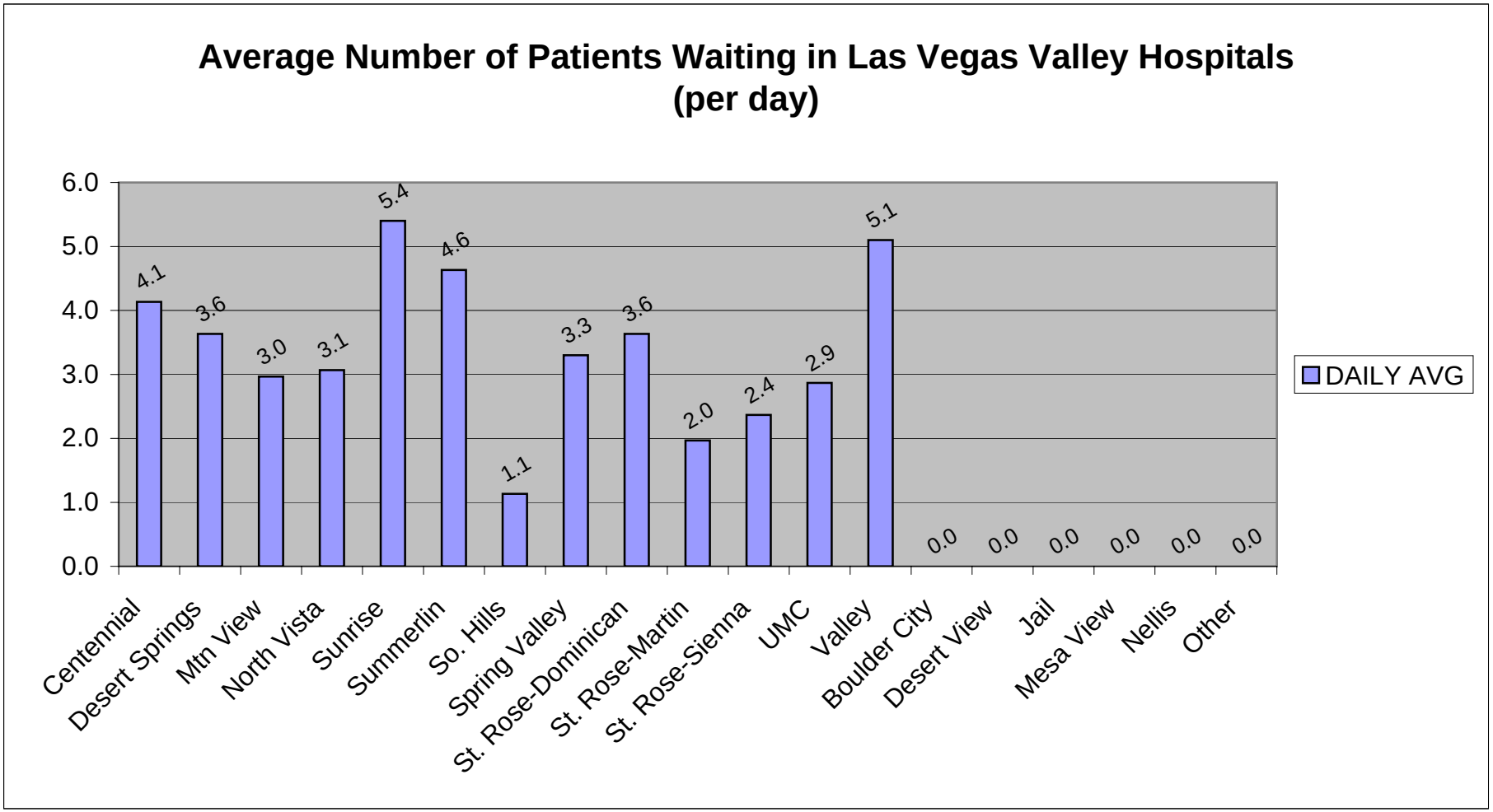
Average Number of Patients Waiting in Las Vegas Valley Hospitals
(per day)
6.0
5.0
4.0
3.0
2.0
1.0
0.0
4.1
3.6
3.0
3.1
5.4
4.6
1.1
3.3
3.6
2.0
2.4
2.9
5.1
0.0
0.0
0.0
0.0
0.0
0.0
Centennial
Desert Springs
Mtn View
North Vista
Sunrise
Summerlin
So. Hills
Spring Valley
St. Rose-Dominican
St. Rose-Martin
St. Rose-Sienna
UMC
Valley
Boulder City
Desert View
Jail
Mesa View
Nellis
Other
DAILY AVG

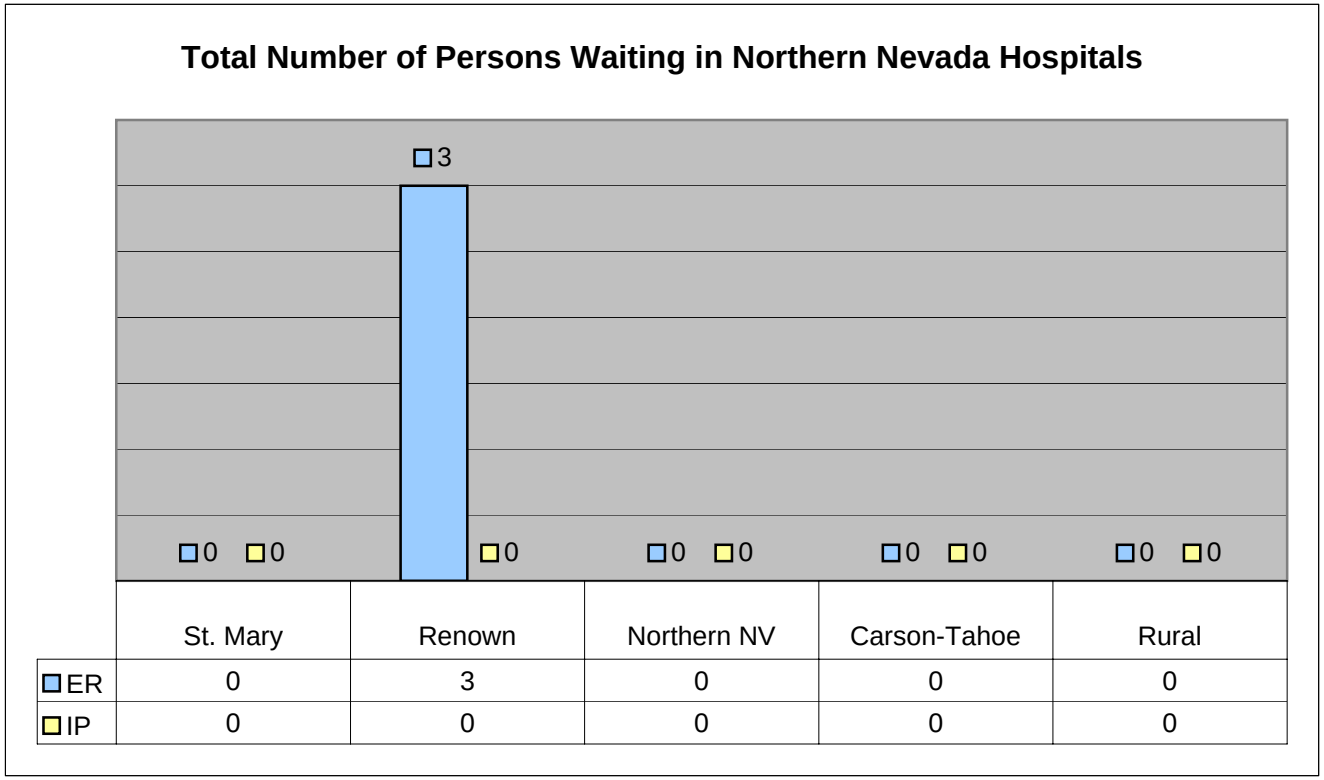

	ER					IP				
Date	**St. Mary**	**Renown**	**Northern NV**	**Carson-Tahoe**	**Rural**	**St. Mary**	**Renown**	**Northern NV**	**Carson-Tahoe**	**Rural**
9/9/2011		3								
Totals	0	3	0	0	0	0	0	0	0	0

	SNAMHS IP	SNAMHS POU	NNAMHS IP	NNMAHS POU
9/1/2011	116	13	13	8
9/2/2011	108	12	13	9
9/3/2011	120	13	14	5
9/4/2011	122	19	14	4
9/5/2011	127	24	15	4
9/6/2011	128	9	12	4
9/7/2011	121	18	13	2
9/8/2011	119	18	13	7
9/9/2011	115	15	13	9
9/10/2011	119	21	13	6
9/11/2011	125	15	14	8
9/12/2011	128	21	13	5
9/13/2011	133	17	12	4
9/14/2011	133	22	10	5
9/15/2011	127	18	10	5
9/16/2011	123	20	11	8
9/17/2011	133	19	14	7
9/18/2011	133	21	14	4
9/19/2011	137	15	11	2
9/20/2011	139	15	11	5
9/21/2011	133	20	13	6
9/22/2011	133	18	15	6
9/23/2011	125	18	14	8
9/24/2011	137	20	16	7
9/25/2011	140	22	18	3
9/26/2011	137	18	13	3
9/27/2011	136	21	10	8
9/28/2011	134	22	12	7
9/29/2011	131	20	12	5
9/30/2011	124	12	10	8
AVG	**127.87**	**17.87**	**12.87**	**5.73**