MHDS Mental Health Facility
Daily Bed Census

	SNAMHS - 190 Staffed Beds *Southern Nevada Adult Mental Health Services*			**NNAMHS - 50 Staffed Beds** *Northern Nevada Adult Mental Health Services*			**LCC - 66 Budgeted Beds** *Lake's Crossing Center*			**Community Hospitals** *Las Vegas Valley*	**Community Hospitals** *Northern Nevada*	
	Occupied beds (IP/POU)	# Admits	# Discharges	Occupied beds (IP/POU)	# Admits	# Discharges	IP/Wait	# Admits	# Discharges	# of patients waiting on Legal 2000 holds	# of patients waiting IP	/ ER
1/1/2013	178 (159/19)	34	23	17 (13/4)	5	7	64/0	0	0	57	0	0
1/2/2013	177 (149/28)	26	27	15 (10/5)	5	7	64/0	0	0	48	0	0
1/3/2013	171 (150/21)	33	39	18 (11/7)	7	4	65/0	6	5	54	0	0
1/4/2013	164 (148/16)	31	38	17 (12/5)	6	7	65/0	0	0	54	0	0
1/5/2013	171 (154/17)	32	25	17 (14/3)	8	8	65/0	0	0	46	0	0
1/6/2013	185 (158/27)	28	14	19 (14/5)	4	2	65/0	0	0	63	0	0
1/7/2013	181 (155/26)	22	26	19 (13/6)	4	4	65/0	0	0	64	0	0
1/8/2013	180 (155/25)	27	28	20 (12/8)	6	5	66/0	1	0	70	0	0
1/9/2013	169 (146/23/)	32	43	17 (9/8)	5	8	66/0	0	0	62	0	2
1/10/2013	164 (146/18)	31	36	18 (9/9)	8	7	66/0	0	0	62	2	1
1/11/2013	162 (147/15)	33	35	21 (13/8)	9	6	66/0	0	0	61	0	0
1/12/2013	174 (151/23)	32	20	21 (13/8)	6	6	66/0	0	0	69	0	0
1/13/2013	181 (154/27)	22	15	19 (13/6)	5	7	66/0	0	0	71	0	0
1/14/2013	173 (147/26)	20	28	19 (14/5)	7	7	66/0	0	0	63	0	0
1/15/2013	172 (149/23)	31	32	17 (14/3)	6	8	63/0	0	3	62	0	0
1/16/2013	162 (139/23)	29	39	19 (14/5)	7	5	63/0	0	0	63	0	0
1/17/2013	165 (140/25)	32	29	20 (15/5)	6	5	62/0	0	1	68	0	0
1/18/2013	152 (135/17)	23	36	21 (15/6)	5	4	62/0	0	0	68	0	0
1/19/2013	162 (142/20)	31	21	23 (15/8)	5	3	62/0	0	0	63	0	0
1/20/2013	174 (146/28)	31	19	23 (15/8)	3	3	62/0	0	0	78	0	0
1/21/2013	175 (150/25)	25	24	23 (17/6)	4	4	62/0	0	0	90	2	1
1/22/2013	179 (151/28)	31	27	21 (16/5)	10	12	62/0	0	0	80	0	0
1/23/2013	167 (149/18)	30	42	17 (14/3	5	9	63/0	1	0	56	0	0
1/24/2013	166 (144/22)	30	31	14 (11/3)	6	9	63/0	0	0	51	0	0
1/25/2013	154 (136/18)	26	39	16 (11/5)	10	8	63/0	0	0	52	0	0
1/26/2013	170 (148/22)	38	22	18 (12/6)	6	4	63/0	0	0	59	0	0
1/27/2013	176 (152/17)	24	18	17 (13/4)	5	6	63/0	0	0	62	0	0
1/28/2013	174 (151/23)	31	33	18 (13/5)	4	3	63/0	0	0	54	0	0
1/29/2013	173 (150/23)	30	31	16 (13/3)	4	6	61/0	1	3	55	0	0
1/30/2013	160 (140/20)	27	40	15 (12/3)	2	4	63/0	2	0	52	0	0
1/31/2013	162 (142/21)	35	32	16 (12/4)	6	5	62/0	6	7	37	0	0

Northern Nevada

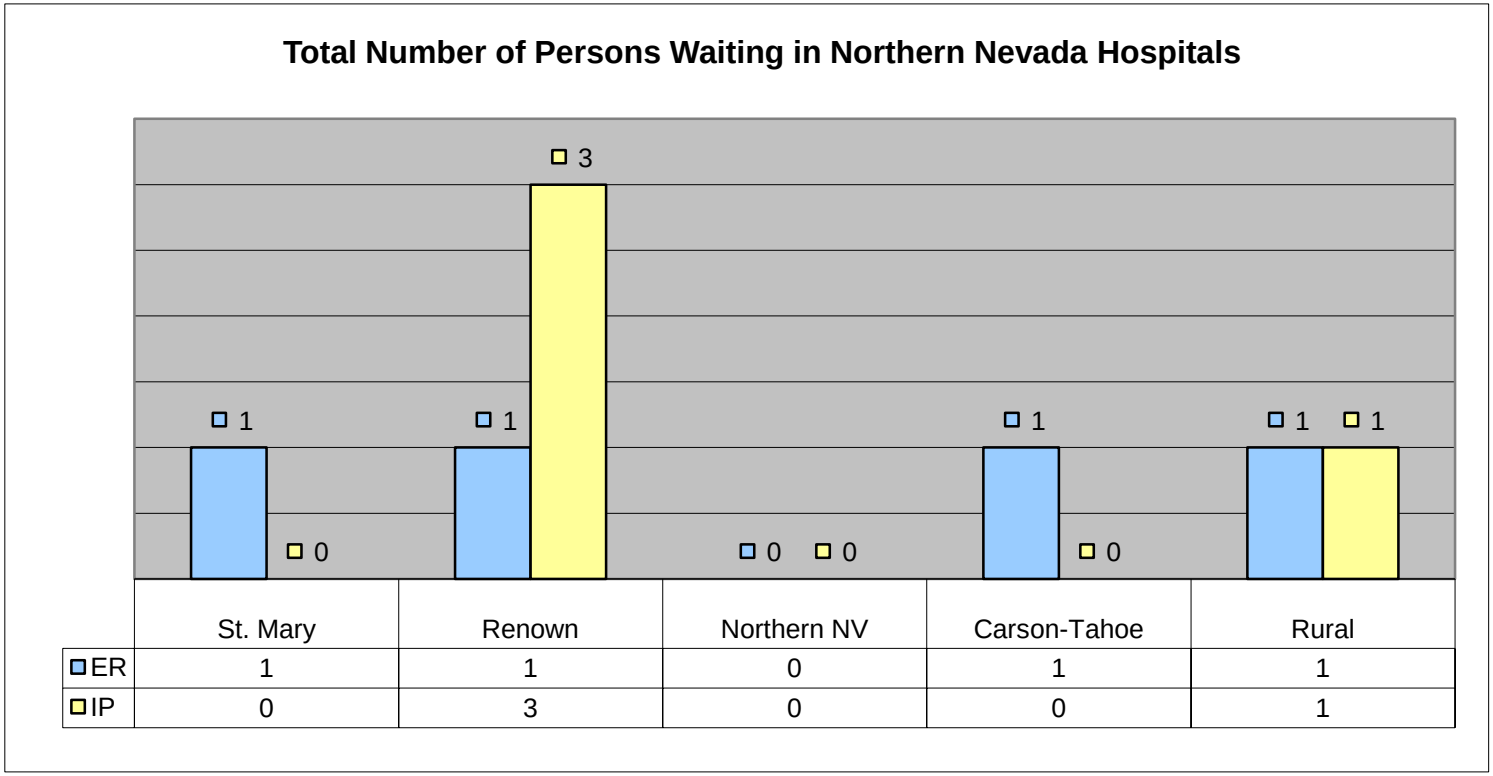

	ER					IP				
Date	**St. Mary**	**Renown**	**Northern NV**	**Carson-Tahoe**	**Rural**	**St. Mary**	**Renown**	**Northern NV**	**Carson-Tahoe**	**Rural**
1/9/2013							2			
1/10/2013	1				1					1
1/21/2013		1		1			1			
Totals	1	1	0	1	1	0	3	0	0	1

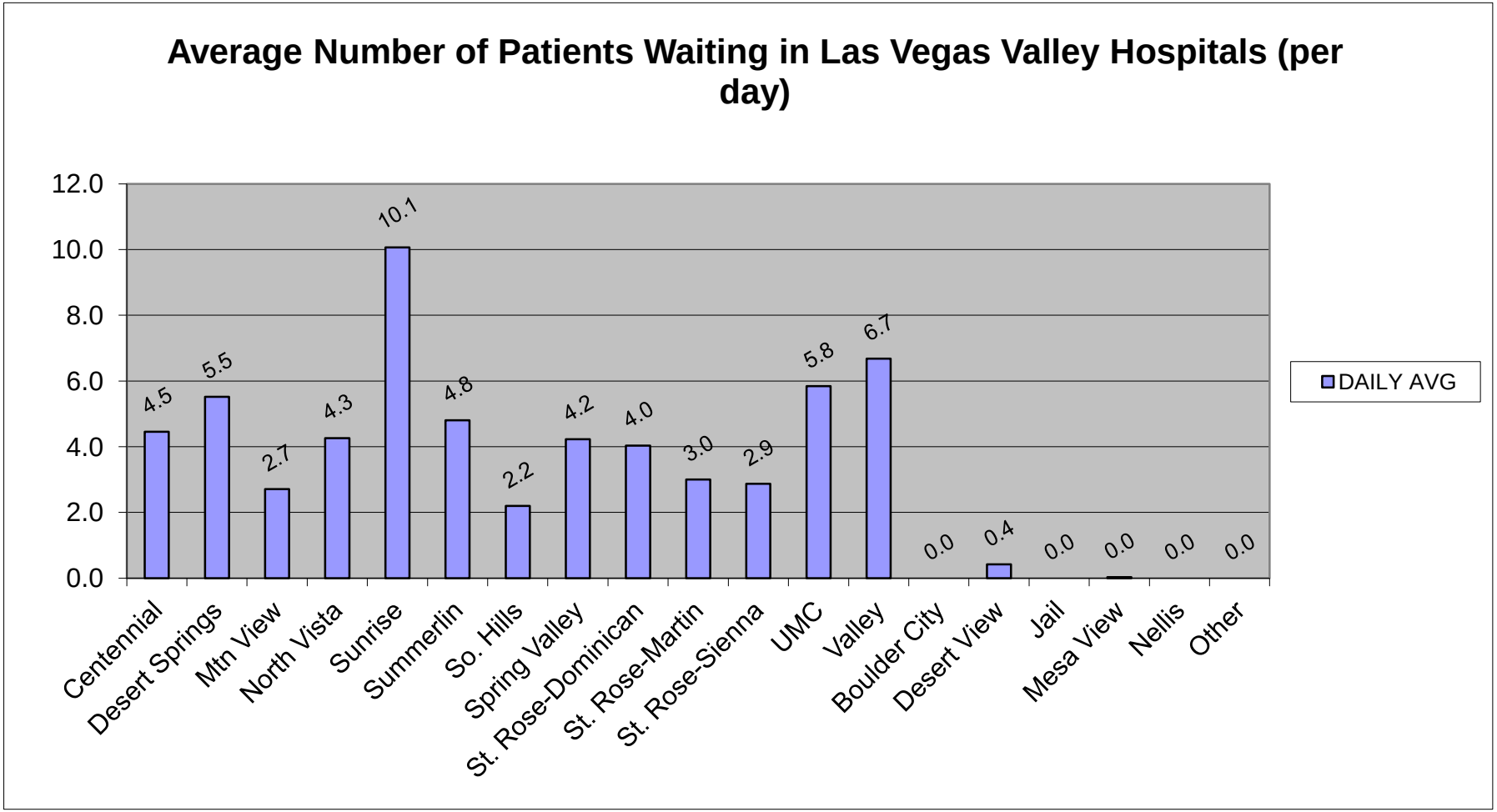
Average Number of Patients Waiting in Las Vegas Valley Hospitals (per day)
12.0
10.0
8.0
6.0
4.0
2.0
0.0
4.5
5.5
2.7
4.3
10.1
4.8
2.2
4.2
4.0
3.0
2.9
5.8
6.7
0.0
0.4
0.0
0.0
0.0
0.0
Centennial
Desert Springs
Mtn View
North Vista
Sunrise
Summerlin
So. Hills
Spring Valley
St. Rose-Dominican
St. Rose-Martin
St. Rose-Sienna
UMC
Valley
Boulder City
Desert View
Jail
Mesa View
Nellis
Other
DAILY AVG

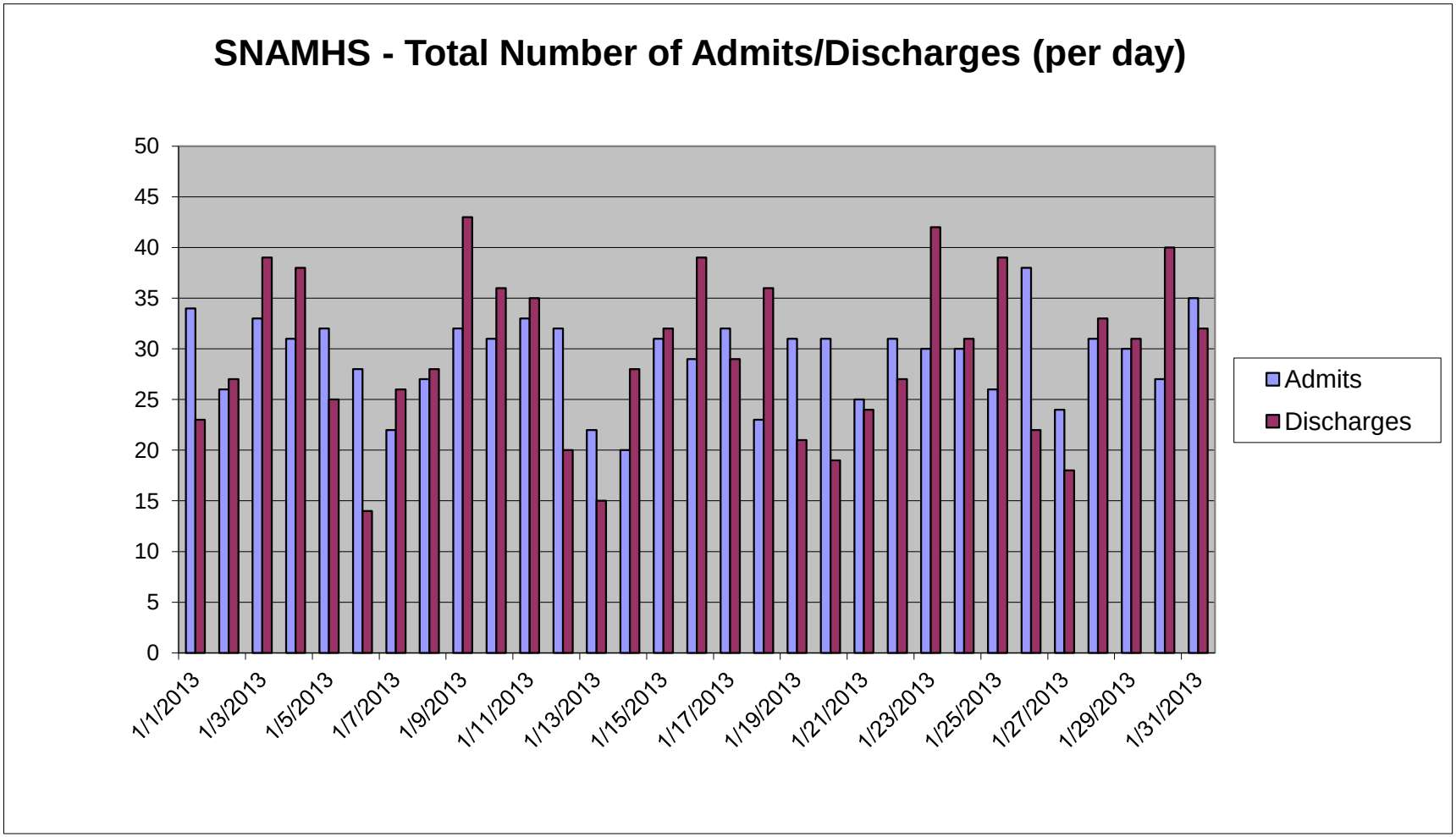
SNAMHS - Total Number of Admits/Discharges (per day)
50
45
40
35
30
25
20
15
10
5
0
1/1/2013
1/3/2013
1/5/2013
1/7/2013
1/9/2013
1/11/2013
1/13/2013
1/15/2013
1/17/2013
1/19/2013
1/21/2013
1/23/2013
1/25/2013
1/27/2013
1/29/2013
1/31/2013
Admits
Discharges

	SNAMHS IP	SNAMHS POU	NNAMHS IP	NNMAHS POU
1/1/2013	159	19	13	4
1/2/2013	149	28	10	5
1/3/2013	150	21	11	7
1/4/2013	148	16	12	5
1/5/2013	154	17	14	3
1/6/2013	158	27	15	5
1/7/2013	155	26	13	6
1/8/2013	155	25	12	8
1/9/2013	146	23	9	8
1/10/2013	146	18	9	9
1/11/2013	147	15	13	8
1/12/2013	151	23	13	8
1/13/2013	154	27	13	6
1/14/2013	147	26	14	5
1/15/2013	149	23	14	3
1/16/2013	139	23	14	5
1/17/2013	140	25	15	5
1/18/2013	135	17	15	6
1/19/2013	142	20	15	8
1/20/2013	146	28	15	8
1/21/2013	150	25	17	6
1/22/2013	151	28	16	5
1/23/2013	149	18	14	3
1/24/2013	144	22	11	3
1/25/2013	136	18	11	5
1/26/2013	148	22	12	6
1/27/2013	152	24	13	4
1/28/2013	151	23	13	5
1/29/2013	150	23	13	6
1/30/2013	140	20	12	3
1/31/2013	142	21	12	4
AVG	**147.84**	**22.29**	**13.00**	**5.55**
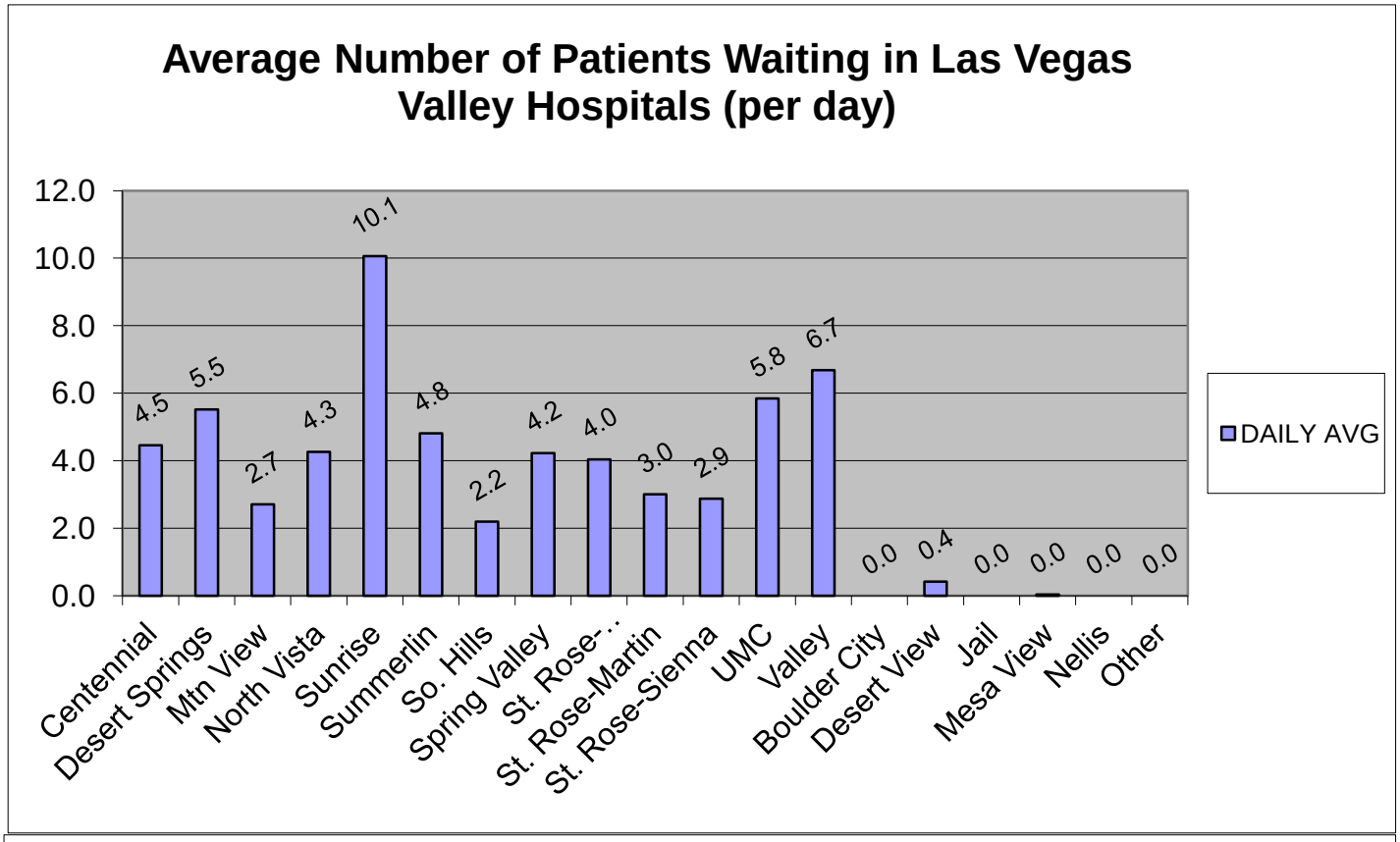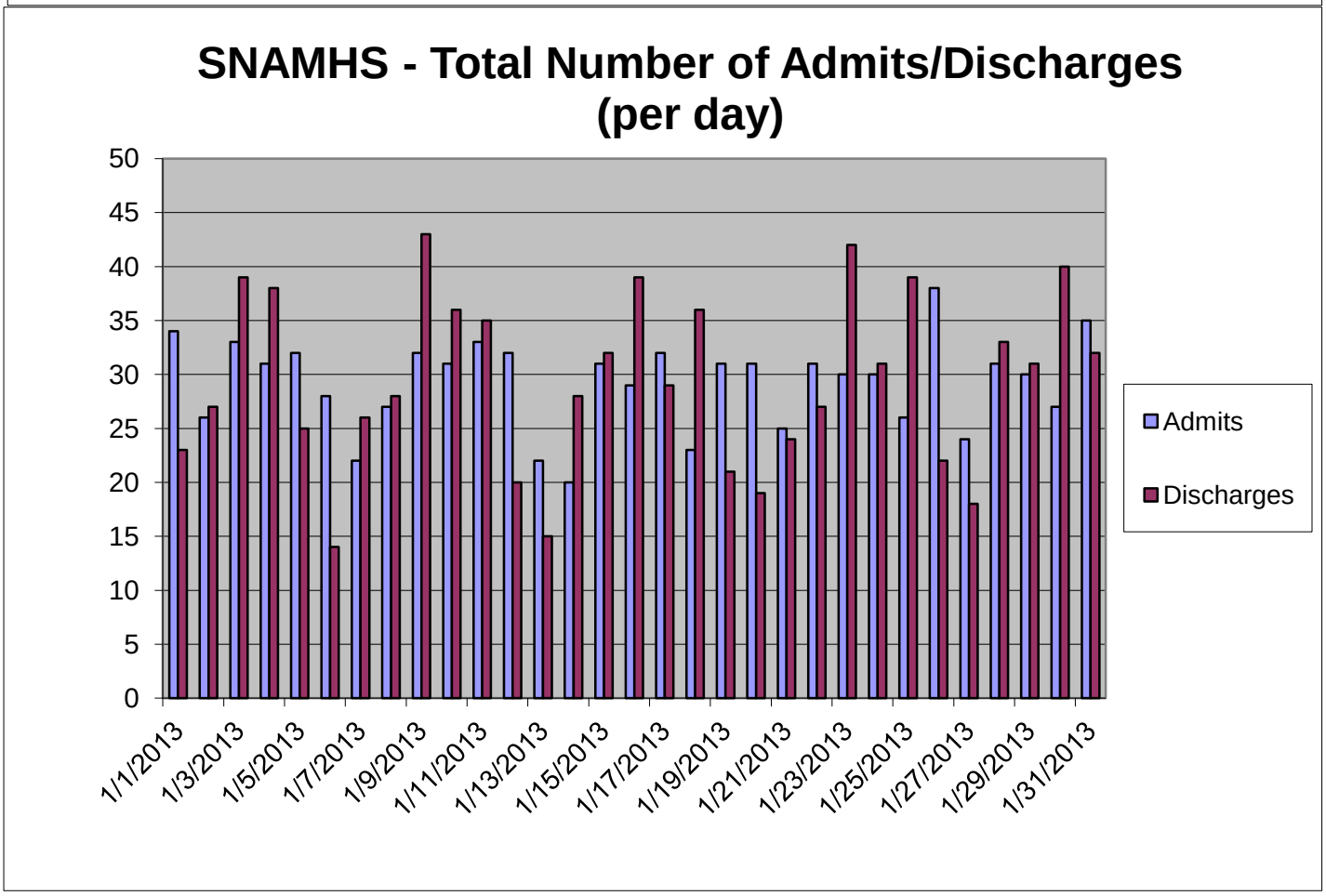
Southern Nevada